Room 723 & 725. 7/F. Block B. Profit Industrial Building,

1-15 Kwai Fung Crescent, Kwai Fong, Fax Hong Kong..

: (852)-24508238 : (852)-24508032 Email : mcl@fugro.com



MONTHLY EM&A REPORT

September 2017

Client Civil Engineering and Development

Department, HKSAR

Contract No. KLN/2015/07

Contract Name: Environmental Monitoring Works for

> Contract KL/2014/03 - Kai Tak Development - Stage 3 Infrastructure Works for Developments at the Southern Part of the Former Runway

Report No. 0405/15/ED/0923A

EP-337/2009 New Distributor Roads Serving the Planned Kai Tak

Development Area

EP-339/2009/A Decommissioning of the Remaining Parts (Ex-GFS

Building, Radar Station and Hong Kong Aviation Club)

of the former Kai Tak Airport

EP-451/2013 Trunk Road T2

Prepared by Alfred Y. S. Lam

Cyrus C. Y. Lai Reviewed by

Certified by Colin K. L. Yung

Environmental Team Leader MateriaLab Consultants Limited



Ref.: CEDKTDS3EM00 0 0237L.17

11 October 2017

By Post and Email

Hyder-Meinhardt Joint Venture 20/F., AXA Tower, Landmark East, 100 How Ming Street, Kwun Tona, Kowloon, Hong Kong

Attention: Mr. Wong W K, Chris

Dear Mr. Wong,

Re: Contract No. KL/2014/03 - Kai Tak Development - Stage 3 Infrastructure Works for Developments at the Southern Part of the Former Runway Monthly EM&A Report for September 2017

Reference is made to the Environmental Team's submission of the Monthly EM&A Report for September 2017 (Report No. 0405 15 ED 0923A) we received by e-mail on 11 October 2017.

Please be informed that we have no adverse comment on the captioned report. We hereby verify the captioned submission according to Condition 3.3 of EP-337/2009, Condition 3.3 of EP-339/2009/A and Condition 3.4 of EP-451/2013.

Thank you for your attention. Please do not hesitate to contact us should you have any queries.

Yours sincerely, For and on behalf of Ramboll Environ Hong Kong Limited

F. C. Tsang

Independent Environmental Checker

C.C. CEDD Attn.: Ms. Amy Chu

Fax: 2369 4980

Hangten Reong

MateriaLab Attn.: Mr. Colin K. L. Yung

Fax: 2450 8032

CRBC Attn.: Mr. Arnold Chan

Fax: 2283 1689

Q:\Projects\CEDKTDS3EM00\02_Proj_Mgt\02_Corr\CEDKTDS3EM00_0_0237L.17.docx

Room 723 & 725, 7/F, Block B, Profit Industrial Building,

1-15 Kwai Fung Crescent, Kwai Fong, Hong Kong.. Tel : (852)-24508238 Fax : (852)-24508032 Email : mcl@fugro.com



TABLE OF CONTENTS

EXE	CUTIVE SUMMARY	I
1.	INTRODUCTION	1
2.	AIR QUALITY	4
3.	NOISE	9
4.	LANDSCAPE AND VISUAL	13
5.	WASTE MANAGEMENT	14
6.	SITE INSPECTION	15
7.	ENVIRONMENTAL COMPLAINT AND NON-COMPLIANCE	16
8.	IMPLEMENTATION STATUS OF ENVIRONMENTAL MITIGATION MEASURES	17
9.	FUTURE KEY ISSUES	18
10	CONCLUSIONS	19

FIGURES

Figure 1 Project General Layout

Figure 2 Air and Noise Monitoring Locations

LIST OF APPENDICES

Appendix A	Construction Programme
Appendix B	Project Organization Chart
Appendix C	Action and Limit Levels for Air Quality and Noise
Appendix D	Calibration Certificates of Monitoring Equipment
Appendix E	Environmental Monitoring Schedules
Appendix F	Air Quality Monitoring Data
Appendix G	Noise Monitoring Data
Appendix H	Event Action Plans
Appendix I	Waste Flow Table
Appendix J	Environmental Mitigation Implementation Schedule (EMIS)
Appendix K	Weather and Meteorological Conditions during Reporting Month
Appendix L	Cumulative statistics on Environmental Complaints, Notifications of Summons
	and Successful Prosecutions
Appendix M	Summary of Site Audit in the Reporting Month
Appendix N	Outstanding Issues and Deficiencies

Room 723 & 725. 7/F. Block B. Profit Industrial Building,

: (852)-24508238 : (852)-24508032 1-15 Kwai Fung Crescent, Kwai Fong, Fax Hona Kona.. Email : mcl@fuaro.com



EXECUTIVE SUMMARY

- i. The Civil Engineering and Development Department HKSAR has appointed MateriaLab Consultants Limited (MCL) to undertake the Environmental Team services for the Project and implement the EM&A works.
- ii. This Monthly EM&A report presents the environmental monitoring and audit works for the period between 1 September 2017 and 30 September 2017. As informed by the Contractor, major activities in the reporting month were:
 - Excavation and laying of drainage pipe and manhole;
 - Seawall modification works:
 - Construction of tunnel box structure;
 - D-wall construction works:
 - Pumping test; and
 - Excavation and ELS construction.

Breaches of the Action and Limit Levels

iii. No Action / Limit Level exceedance was recorded for 24-hr TSP and construction noise at KTD1a, KTD2a and KER1b in the reporting month.

Complaint, Notification of Summons and Successful Prosecution

iv. No environmental complaint, notification of summons and successful prosecution were received in the reporting month.

Reporting Changes

v. There was no reporting change in the reporting month.

Future Key Issues

vi. The key issues to be considered in the coming reporting month include:

Potential environmental impacts arising from the above construction activities are mainly associated with construction dust, construction noise, water quality, waste management and landscape and visual impact.

Room 723 & 725. 7/F. Block B. Profit Industrial Building,

: (852)-24508238 : (852)-24508032 1-15 Kwai Fung Crescent, Kwai Fong, Fax Email : mcl@fuaro.com



INTRODUCTION 1.

1.1 **Background**

- The Kai Tak Development is located in the south-eastern part of Kowloon Peninsula of the HKSAR, comprising the apron and runway areas of the former Kai Tak Airport and existing waterfront areas at To Kwa Wan, Ma Tau Kok, Kowloon Bay, Kwun Tong and Cha Kwo Ling.
- Contract No. KL/2014/03 is the works package to construct an approximately 420m long supporting underground structure (SUS) underneath Shing Cheong Road and Cheung Yip Street. The EM&A programme under this Contract is governed by three EPs (EP-337/2009, EP-339/2009/A and EP-451/2013) and two EM&A Manuals (AEIAR-130/2009 and AEIAR-174/2013). The Works to be executed under this Contract and corresponding EPs include but not be limited to the following main items:

EP-451/2013 - Trunk Road T2

Construction of approximately 420m long supporting underground structure (SUS) (i) including diaphragm walls, barrettes, piled foundation, top and bottom slabs, end wall and adits underneath Shing Cheong Road and Cheung Yip Street;

EP-337/2009 - New Distributor Roads Serving the Planned Kai Tak Development

- Widening and re-alignment of Cheung Yip Street of approximately 330m long and associated footpaths;
- Demolition, reconstruction and widening of Shing Cheong Road of approximately 410m (iii) long and associated footpaths;
- Construction of drainage outfall and modification of existing seawall; (iv)
- Construction of ancillary works including surface drainage, sewerage, water, fire (v) fighting, street lighting, street furniture, road marking, road signage, utilities and services, irrigation and landscape works.

EP-339/2009/A - Decommissioning of the Remaining Parts (Ex-GFS Building, Radar Station and Hong Kong Aviation Club) of the former Kai Tak Airport

(vi) Demolition of RADAR Tower and guard house;

Other works not covered by any EP

- Construction of two subways between Phase II of New Acute Hospital (Site A) and Hong Kong Children's Hospital (Site C), and between Phase I of New Acute Hospital (Site B) and Site C:
- (viii) Construction of District Cooling System (DCS) along Cheung Yip Street and Shing Cheong Road
- 1.1.3 The location and boundary of the site is shown in **Figure 1**.
- This Monthly EM&A report is required under EP-337/2009 Condition 3.3, EP-339/2009/A Condition 3.3 and EP-451/2013 Condition 3.4. It is to report the results and findings of the EM&A programme required in the EM&A Manuals.
- This is the nineteenth monthly EM&A Report which summaries the impact monitoring results 1.1.5 and audit findings for the Project within the period between 1 September 2017 and 30 September 2017.

Room 723 & 725. 7/F. Block B. Profit Industrial Building,

: (852)-24508238 : (852)-24508032 1-15 Kwai Fung Crescent, Kwai Fong, Fax Hona Kona.. Email : mcl@fuaro.com



1.2 **Project Organization**

- The project proponent was the Civil Engineering and Development Department, HKSAR 1.2.1 (CEDD). Hyder Meinhardt Joint Venture (HMJV) was commissioned by CEDD as the Engineer for the Project. Ramboll Environ Hong Kong Limited was commissioned as the Independent Environmental Checker (IEC). China Road and Bridge Corporation (Hong Kong) (CRBC) was appointed as the main contractor for the construction works under the contract KL/2014/03. MateriaLab Consultants Limited (MCL) was appointed as the Environmental Team (ET) by CEDD to implement the EM&A programme for the Project.
- The organization structure is shown in **Appendix B**. The key personnel contact names and 1.2.2 numbers for the Project are summarized in Table 1.1.

Table 1.1 Contact Information of Key Personnel

Tuble 1.1 Contact information of Rey 1 croomier					
Party	Position	Name	Telephone	Fax	
Project Proponent (CEDD)	Co-ordinator	Ms. Amy Chu	3106 3172	2369 4980	
Engineer's Representative (HMJV)	Chief Resident Engineer	Mr. W. K., Chris Wong	3742 3803	3742 3899	
IEC (Ramboll Environ Hong Kong Limited)	Independent Environmental Checker	Mr. F. C. Tsang	3465 2851	3465 2899	
Main Contractor (CRBC)	Site Agent	Mr. Chan See Wai, Arnold	9380 4110	2283 1689	
Main Contractor (CRBC)	Environmental Officer	Mr. Calvin So	9724 6254	2283 1689	
ET (MCL)	Environmental Team Leader	Mr. Colin Yung	3565 4114	3565 4160	

1.3 **Construction Programme and Activities**

- The construction of the Project commenced in February 2016 and is expected to complete in 2020. The construction programme is shown in Appendix A.
- 1.3.2 A summary of the major construction activities undertaken in the reporting month were:
 - Excavation and laying of drainage pipe and manhole;
 - Seawall modification works:
 - Construction of tunnel box structure;
 - D-wall construction works:
 - Pumping test: and
 - Excavation and ELS construction.

Inter-relationship with the environmental protection/ mitigation measures with the 1.4 construction programme

According to the construction activities in the construction programme mentioned in Section 1.3.2, the following environmental protection/ mitigation measures including Air Quality Impact, Construction Noise Impact, Water Quality Impact, Chemical and Waste Management, Landscape and Visual Impact shall be implemented:

Room 723 & 725, 7/F, Block B. Profit Industrial Building,

: (852)-24508238 1-15 Kwai Fung Crescent, Kwai Fong, : (852)-24508032 Fax Hong Kong.. Email : mcl@fuaro.com



- Sufficient watering of the works site with the active dust emitting activities:
- Limitation of the speed for vehicles on unpaved site roads:
- Properly cover or enclosure of the stockpiles and dusty materials:
- Good site practices on loading dusty materials:
- Providing sufficient vehicles washing facilities at every vehicle exit point;
- Good maintenance to the plant and equipment:
- Use of guieter plant and Quality Powered Mechanical Equipment (QPME):
- Use of acoustic fabric and noise barrier:
- Using the approved Non-road Mobile Machineries (NRMMs);
- Proper storage and handling of chemical:
- Appropriate desilting, oil interceptors or sedimentation devices provided on site for treatment before discharge;
- Onsite waste sorting and implementation of trip ticket system;
- Training of the site personnel in proper waste management and chemical waste handling procedures:
- Proper storage of the construction materials:
- Erection of decorative screen hoarding:
- Strictly following the Environmental Permits and Licenses:
- Provide sufficient mitigation measures as recommended in Approved EIA Reports

1.5 Status of Environmental Licences, Notifications and Permits

A summary of the relevant environmental licenses, permits and/or notifications on environmental protection for this Contract is presented in **Table 1.2**.

Table 1.2 Relevant Environmental Licenses, Permits and/or Notifications

Environmental License / Permit / Notification	Reference Number	Valid From	Valid Till
Environmental Permit	EP-337/2009 EP-339/2009/A EP-451/2013	23 April 2009 18 June 2009 19 September 2013	Not Applicable Not Applicable Not Applicable
Notification pursuant to Air Pollution (Construction Dust) Regulation	395601	4 December 2015	Not Applicable
Billing Account for Waste Disposal	A/C No.: 7023814	22 December 2015	Not Applicable
Billing Account for Waste Disposal (Vessel)	A/C No.: 7027469	25 August 2017	18 November 2017
Construction Noise Permit	GW-RE0442-17	7 June 2017	6 December 2017
Construction Noise Permit	GW-RE0560-17	15 July 2017	11 January 2018
Construction Noise Permit	PP-RE0010-17	16 May 2017	15 November 2017
Wastewater Discharge License	WT00023125-2015	6 January 2016	31 January 2021
Chemical Waste Producer License	5213-247-C1232-12	23 November 2015	Not Applicable

Room 723 & 725. 7/F. Block B. Profit Industrial Building,

: (852)-24508238 1-15 Kwai Fung Crescent, Kwai Fong, : (852)-24508032 Fax Hong Kong.. Email : mcl@fugro.com



AIR QUALITY 2.

2.1 **Monitoring Requirement**

In accordance with the approved EM&A Manuals, 24-hour Total Suspended Particulates (TSP) level at the designated air quality monitoring station is required. Impact 24-hour TSP monitoring should be carried out at least once every 6 days. In case of complaints, 1-hour TSP monitoring should be carried out at least 3 times per 6 days when the highest dust impacts are likely to occur. The Action and Limit Levels of the air quality monitoring are given in Appendix C.

Monitoring Equipment 2.2

The 24-hour TSP air quality monitoring was performed using High Volume Air Samplers (HVS) located at each of the designated monitoring station. Portable TSP Monitors would be used in case of complaints for 1-hour TSP monitoring.

Table 2.1 summarizes the equipment used in air quality monitoring.

Table 2.1 Air Quality Monitoring Equipment

Item	Brand	Model Model	Equipment	Serial Number
1		TE-5170 (TSP)	High Volume Sampler	
		TE-300-310X	- Mass Flow Controller	2037
	Tisch	TE-5005X	- Blower Motor Assembly	3482
		TE-5007X	- Mechanical Timer	4488
		TE-5009X	- Continuous Flow Recorder	4371
2		TE-5170 (TSP)	High Volume Sampler	
		TE-300-310X	- Mass Flow Controller	2524
	Tisch TE-5005X - Blowe		- Blower Motor Assembly	4037
		TE-5007X	- Mechanical Timer	5160
		TE-5009X	- Continuous Flow Recorder	4377
3		TE-5170 (TSP)	High Volume Sampler	
		TE-300-310X	- Mass Flow Controller	2618
	Tisch	TE-5005X	- Blower Motor Assembly	3838
		G3031	- Mechanical Timer	2251
		G1051	- Continuous Flow Recorder	2307
4	Tisch	TE-5025A	HVS Sampler Calibrator	0438320 / 2154
5	*Sibata	Model LD-3B	Sibata Portable TSP Monitors	NA

Note:

No complaint of air quality was received. Therefore, no impact 1-hour TSP monitoring was conducted.

2.3 **Monitoring Methodology**

2.3.1 24-hour TSP air quality monitoring

HVS Installation

The following guidelines were adopted during the installation of HVS:

- Sufficient support is provided to secure the samplers against gusty wind.
- No two samplers are placed less than 2 meters apart.

Room 723 & 725, 7/F, Block B, Profit Industrial Building, 1-15 Kwai Fung Crescent, Kwai Fong,

Tel : (852)-24508238 Fax : (852)-24508032 Email : mcl@fugro.com



- The distance between the sampler and an obstacle, such as buildings, is at least twice the height that the obstacle protrudes above the sampler.
- A minimum of 2 meters of separation from walls, parapets and penthouses is required for rooftop samples.
- A minimum of 2 meters separation from any supporting structure, measured horizontally is required.
- No furnaces or incineration flues are nearby.
- Airflow around the samplers is unrestricted.
- The samplers are more than 20 meters from the drip line.
- Any wire fence and gate, to protect the sampler, should not cause any obstruction during monitoring.

Filters Preparation

Fiberglass filters (provided by the HOKLAS accredited laboratory) shall be used (Note: these filters have a collection efficiency of larger than 99% for particles of 0.3 µm diameter). A HOKLAS accredited laboratory (ALS Technichem (HK) Pty Ltd.) is responsible for the preparation of 24-hr conditioned and pre-weighed filter papers for monitoring team.

All filters are equilibrated in the conditioning environment for 24 hours before weighing. The conditioning environment temperature is around 25°C and not variable by more than ± 3 °C; the relative humidity (RH) is < 50% and not variable by more than ± 5 %. A convenient working RH is 40%.

Operating / Analytical Procedures

Operating / analytical procedures for the air quality monitoring are highlighted as follows:

- Prior to the commencement of the dust sampling, the flow rate of the HVS are properly set (between 0.6 m³/min and 1.7 m³/min) in accordance with the EM&A manual. The flow rate shall be indicated on the flow rate chart.
- The power supply shall be checked to ensure the samplers worked properly.
- On sampling, the samplers shall be operated for 5 minutes to establish thermal equilibrium before placing any filter media at the designated air quality monitoring station.
- The filter holding frame is then removed by loosening the four nuts and carefully a weighted and conditioned filter is centered with the stamped number upwards, on a supporting screen.
- The filter shall be aligned on the screen so that the gasket formed an airtight seal on the outer edges of the filter. Then the filter holding frame is tightened to the filter holder with swing bolts. The applied pressure should be sufficient to avoid air leakage at the edges.
- The shelter lid shall be closed and secured with the aluminum strip.
- The timer is then programmed. Information shall be recorded on the record sheet, which included the starting time, the weather condition and the filter number (the initial weight of the filter paper can be found out by using the filter number).
- After sampling, the filter shall be removed and sent to laboratory for weighing. The elapsed time is also recorded.
- Before weighing, all filters are equilibrated in a conditioning environment for 24 hours. The conditioning environment temperature should be between 25°C and 30°C and not vary by more than ±3°C; the relative humidity (RH) should be < 50% and not vary by more than ±5%. A convenient working RH is 40%. Weighing results are returned to MCL for further analysis of TSP concentrations collected by each filter.

Room 723 & 725. 7/F. Block B. Profit Industrial Building,

: (852)-24508238 1-15 Kwai Fung Crescent, Kwai Fong, Fax : (852)-24508032 Email : mcl@fuaro.com



2.3.2 1-hour TSP air quality monitoring

Operating / Analytical Procedures

The measuring procedures of the 1-hr dust meter are in accordance with the Manufacturer's instruction Manual as follows:

- Pull up the air sampling inlet cover
- Change the Mode 0 to BG once
- Push Start/Stop switch once
- Turn the knob to SENSI.ADJ and press it
- Push Start/Stop switch once
- Return the knob to the position MEASURE slowly
- Push the timer set switch to set measuring time
- Remove the cap and make a measurement

2.4 **Maintenance / Calibration**

2.4.1 24-hour TSP air quality monitoring

The following maintenance / calibration are required for the HVS:

- The high volume motors and their accessories are properly maintained. Appropriate maintenance such as routine motor brushes replacement and electrical wiring checking are made to ensure that the equipments and necessary power supply are in good working condition.
- All HVS shall be calibrated (five point calibration) using Calibration Kit upon installation and thereafter in every 3 months.
- A copy of the calibration certificates for the HVS and calibrator are provided in **Appendix**

1-hour TSP air quality monitoring

The portable TSP monitor should be calibrated at 1 year intervals

2.5 **Monitoring Locations**

- 2.5.1 According to the EM&A Manual, three air quality monitoring locations, namely KTD1, KTD2 and KER1, are covered by this Contract within the South Apron Area of Former Kai Tak Airport. The other two air quality monitoring locations, which are identified in Cha Kwo Ling area, are farther than 500m away from the site boundary and thus not covered by this Contract. The monitoring works in Cha Kwo Ling area are covered by other Contract(s) respectively.
- 2.5.2 According to the approved alternative baseline air quality and noise monitoring locations (EPD reference: EP2/K19/A/21 Pt.5), the original monitoring locations (KTD1, KTD2 and KER1) are proposed to be replaced by alternative monitoring locations (KTD1a, KTD2a and KER1b) for air quality monitoring, they are summarized in Table 2.2 and shown in Figure 2.

Room 723 & 725, 7/F, Block B, Profit Industrial Building,

Profit Industrial Building, Tel : (852)-24508238 1-15 Kwai Fung Crescent, Kwai Fong, Fax : (852)-24508032 Hong Kong.. Email : mcl@fugro.com



Table 2.2 Location of Air Quality Monitoring Station

Monitoring Station	Location
KTD1a	Centre of Excellence in Paediatrics (Children's Hospital)
KTD2a	G/IC Zone next to Kwun Tong Bypass (Future Hospital at Site 3C1)
KER1b	Site Boundary at Cheung Yip Street

2.6 Results and Observations

- 2.6.1 The schedule of air quality monitoring in reporting month is provided in **Appendix E**.
- 2.6.2 No Action / Limit Level exceedance was recorded for 24-hr TSP at KTD1a, KTD2a and KER1b in the reporting month.
- 2.6.3 No complaint of air quality was received. Therefore, no impact 1-hour TSP monitoring was conducted in the reporting month.
- 2.6.4 During the reporting month, major dust sources including loading and unloading of C&D wastes, vehicles movement were observed in the site. Non-project related construction activities at the nearby construction site and road traffic along Shing Cheong Road, Cheung Yip Street and the Kwun Tong By-pass were observed. The above factors may affect the monitoring results.
- 2.6.5 The weather conditions during the monitoring are provided in **Appendix K**.
- 2.6.6 The monitoring data of 24-hr TSP are summarized in **Table 2.3**. Detailed monitoring data are presented in **Appendix F**.

Table 2.3 Summary of 24-hr TSP Monitoring Results

Parameter	Monitoring Station	Average (µg/m³)	Range (µg/ m³)	Action Level (µg/ m³)	Limit Level (µg/ m³)
24 br TCD	KTD1a	122	101 – 159	177	
24-hr TSP in µg/m³	KTD2a	50	25 – 122	157	260
ιπ μg/πι	KER1b	68	42 – 110	172	

2.6.7 The Event and Action Plan for air quality is given in **Appendix H**.

Comparison of 24-hr TSP Monitoring Results with EIA Predictions

2.7.1 The monitoring data of 24-hr TSP was compared with the EIA predictions as summarized in **Table 2.4**.

Room 723 & 725. 7/F. Block B. Profit Industrial Building,

: (852)-24508238 1-15 Kwai Fung Crescent, Kwai Fong, : (852)-24508032 Fax Hong Kong.. Email : mcl@fugro.com



Table 2.4 Comparison of 24-hr TSP data with EIA predictions

TUDIC Z.T	Oompane	JOIL OF ET III 1 OF	data with ElA prodictions	
Monitoring Station	Receiver Reference	Predicted Maximum 24- hour TSP Concentration (µg/m³)	24-hour TSP concentration in September 2017 (μg/m³)	Average 24-hour TSP concentration in September 2017 (µg/m³)
KTD1a	KTD3	126	101 – 159	122
KTD2a	-	-	25 – 122	50
KER1b	KTD6	169	42 – 110	68

Note:

For KTD2a, there was no receiver reference in the EIA report, EIAR-174/2013.

Predicted Maximum TSP Concentration extracted from Table 4.14 of EIA Report, EIAR-174/2013.

- The 24-hour TSP monitoring results at KER1b was below the Predicted Maximum 24-hr TSP concentration in the approved Environmental Impact Assessment (EIA) Report and no Action / Limit Level exceedance was recorded in the reporting period.
- 2.7.3 The 24-hour TSP monitoring result of KTD1a on 16 and 28 September 2017 exceeded the prediction in the approved EIA report. No project related dust source was observed during the site monitoring. The discrepancy between the 24-hour TSP concentration and EIA Prediction in KTD1a is considered due to dust source from the non-project related construction activities near the monitoring station and the road travel along Shing Fung Road.

Room 723 & 725, 7/F, Block B, Profit Industrial Building,

1-15 Kwai Fung Crescent, Kwai Fong, Fax Hong Kong.. Ema

Tel : (852)-24508238 Fax : (852)-24508032 Email : mcl@fugro.com



3. NOISE

3.1 Monitoring Requirement

In accordance with the approved EM&A Manuals, Leq (30min) monitoring is conducted for at least once a week during the construction phase between 0700 and 1900 on normal weekdays at the designated monitoring locations.

3.2 Monitoring Equipment

The sound level meter used in noise monitoring will comply with the International Electrotechnical Commission Publication (IEC) 651:1979 (Type 1) and 804:1985 (Type 1) specifications as referred to in the Technical Memorandum issued under the Noise Control Ordinance (NCO).

Sound level calibrator will be used for the on-site calibration of the meter. This calibrator complies with the IEC Publication 942 (1988) Class 1 and ANSI S1.40 - 1984. Noise measurements were only accepted to be valid if the calibration levels from before and after the measurement agree to within 1.0dB.

Measurements shall be recorded to the nearest 0.1dB. This noise monitors are programmed to measure A-weighted equivalent continuous sound pressure level at 30-minute intervals between 0700 and 1900 on normal weekdays at least once a week when construction activities are underway.

Table 3.1 summarizes the noise monitoring equipment model being used for this project.

Table 3.1 Noise Monitoring Equipment

Item	Brand	Model	Equipment	Serial Number
1	Casella	CEL-63X Series	Integrating Sound Level Meter	3756072
2	Casella	CEL-63X Series	Integrating Sound Level Meter	3756127
3	Casella	CEL-63X Series	Integrating Sound Level Meter	3756036
4	Casella	CEL-120/1	Calibrator	0255083
5	Benetech	GM816	Wind Speed Anemometer	13372555

3.3 Monitoring Parameters and Frequency

Table 3.2 presents the noise monitoring parameters and frequencies.

Table 3.2 Monitoring Parameters and Frequencies of Noise Monitoring

	·
Parameter	Frequency and Period
LAeq (30min)	At each station at 0700-1900 hours on normal weekdays at a frequency
L10 and L90 will be recorded for reference	of once a week

Room 723 & 725, 7/F, Block B. Profit Industrial Building,

: (852)-24508238 1-15 Kwai Fung Crescent, Kwai Fong, : (852)-24508032 Fax Email : mcl@fuaro.com



3.4 **Monitoring Methodology**

The monitoring procedures are as follows:

- The monitoring station is set at a point 1m from the exterior of the sensitive receivers building facade and set at a position 1.2m above the ground.
- The battery condition is checked to ensure good functioning of the meter.
- Parameters such as frequency weighting, the time weighting and the measurement time are set as follows:
 - frequency weighting: A
 - time weighting: Fast
 - measurement time: Weekly 30 minutes between 0700-1900 on normal weekdays
- Prior to and after noise measurement, the meter shall be calibrated using the calibrator for 94.0 dB at 1000 Hz. If the difference in the calibration level before and after measurement is more than 1.0 dB, the measurement will be considered invalid and repeat of noise measurement is required after re-calibration or repair of the equipment.
- Noise monitoring should be cancelled in the presence of fog, rain, and wind with a steady speed exceeding 5 m/s, or wind with gusts exceeding 10 m/s.
- Noise measurement should be paused during periods of high intrusive noise if possible and observation shall be recorded when intrusive noise is not avoided.
- At the end of the monitoring period, the Leq, L10 and L90 are recorded. In addition, site conditions and noise sources are recorded on a standard record sheet.

Maintenance / Calibration 3.5

Maintenance and Calibration procedures are as follows:

- The microphone head of the sound level meter and calibrator should be cleaned with a soft cloth at quarterly intervals.
- The sound level meter and calibrator should be calibrated annually by a HOKLAS laboratory.
- Relevant calibration certificates are provided in **Appendix D**.

3.6 **Monitoring Locations**

- 3.6.1 According to the EM&A Manual, three noise monitoring locations, namely KTD1, KTD2 and KER1, are covered by this Contract within the South Apron Area of Former Kai Tak Airport. The other two noise quality monitoring locations, which are identified in Cha Kwo Ling area, are farther than 300m away from the site boundary and thus not covered by this Contract. The monitoring works in Cha Kwo Ling area are covered by other Contract(s) respectively.
- According to the approved alternative baseline air quality and noise monitoring locations (EPD reference: EP2/K19/A/21 Pt.5), the original monitoring locations (KTD1, KTD2 and KER1) are proposed to be replaced by alternative monitoring locations (KTD1a, KTD2a and KER1b) for noise monitoring, they are summarized in **Table 3.3** and shown in **Figure 2**.

Room 723 & 725. 7/F. Block B. Profit Industrial Building,

: (852)-24508238 : (852)-24508032 1-15 Kwai Fung Crescent, Kwai Fong, Fax Hona Kona.. Email : mcl@fuaro.com



Table 3.3 **Location of Noise Monitoring Station**

Monitoring Station	Location
KTD1a	Centre of Excellence in Paediatrics (Children's Hospital)
KTD2a	G/IC Zone next to Kwun Tong Bypass (Future Hospital at Site 3C1)
KER1b	Site Boundary at Cheung Yip Street

3.7 **Results and Observations**

- 3.7.1 The schedule of noise monitoring in reporting month is provided in **Appendix E**.
- 3.7.2 During the monitoring month, at KTD1a, non-project related construction activities at the nearby construction site and road traffic along Shing Cheong Road were observed in the surroundings. At KTD2a, road traffic along the Kwun Tong By-pass was observed. At KER1b, road traffic along Cheung Yip Street was observed. Major noise sources including noise emission from plant & PME and some other construction activities, travel of vehicles, loading and unloading of C&D waste were observed in the site. The above factors may affect the monitoring results.
- No raining and wind with speed over 5 m/s was observed during noise monitoring according to 3.7.3 the onsite observation. The weather conditions during the monitoring month are provided in Appendix K.
- The noise monitoring data are summarized in Table 3.4. Detailed monitoring data are 3.7.4 presented in Appendix G.

Table 3.4 Summary of Noise Impact Monitoring Results

Time Period	Leq _(30min) dB(A) (Range) Noise Monitoring Stations		Action Level	Limit Level	
	KTD1a	KTD2a	KER1b		
0700-1900 hrs on normal weekdays	62-72	60-66	67-70	When one documented complaint is received	75 dB(A)

Note:

KTD1a: Facade Measurement

KTD2a & KER1b: Free-field measurement (+3dB(A) correction has been applied)

- 3.7.5 No Action / Limit Level exceedance was recorded for construction noise in the reporting month.
- 3.7.6 The Action and Limit Levels for noise impact monitoring have been set are presented in Appendix C.
- 3.7.7 The Event and Action Plan for noise is given in **Appendix H**.

Room 723 & 725. 7/F. Block B. Profit Industrial Building,

: (852)-24508238 1-15 Kwai Fung Crescent, Kwai Fong, : (852)-24508032 Fax Hong Kong.. Email : mcl@fugro.com



3.8 **Comparison of Noise Monitoring Results with EIA Predictions**

The noise monitoring data was compared with the EIA predictions as summarized in **Table 3.5**. 3.8.1

Table 3.5 Comparison of Noise Monitoring data with EIA predictions

Monitoring Station	Receiver Reference	Maximum Predicted Mitigated Construction Noise Level, dB(A)	Maximum Leq _(30min) dB(A) In September 2017
KTD1a	KTD1	74	72
KTD2a	KTD2	75	66
KER1b	KER1	75	70

Note:

Maximum Predicted Mitigated Construction Noise Level extracted from Table 5.13 of EIA Report, EIAR-174/2013.

3.8.2 The impact noise monitoring results in the reporting month did not exceed the Maximum Predicted Mitigated Construction Noise Level in the approved Environmental Impact Assessment (EIA) Report and no Action / Limit Level exceedance was recorded in the reporting period.

Room 723 & 725. 7/F. Block B. Profit Industrial Building,

: (852)-24508238 1-15 Kwai Fung Crescent, Kwai Fong, Fax : (852)-24508032 Hona Kona.. Email : mcl@fuaro.com



LANDSCAPE AND VISUAL 4.

4.1 **Audit Requirements**

- As per the Trunk Road T2 EM&A Manual, the landscape and visual mitigation measures during the construction phase shall be audited by a Registered Landscape Architect, as a member of the Environmental Team, at least once every two weeks to ensure compliance with the intended aims of the measures.
- 4.1.2 According to the Kai Tak Development EM&A Manual, measures to mitigate landscape and visual impacts during construction should be checked to ensure compliance with the intended aims of the measures. The progress of the engineering works shall be regularly reviewed onsite to identify the earliest practical opportunities for the landscape works to be undertaken. The ET shall report on the Contractor's compliance on a weekly basis.

4.2 **Results and Observations**

- To monitor and audit the implementation of landscape and visual mitigation measures, four weekly Landscape and Visual Site audits were carried out on 7, 14, 20 and 28 September 2017 and two of them 14 and 28 September 2017 were carried out by a Registered Landscape Architect. The weekly Landscape and Visual Impact reports were counter-signed by IEC as according to the requirement of EM&A Manual (AEIAR-130/2009).
- During the Site audit on 20 September 2017, Contractor was reminded to cover open stockpiles of construction materials with impermeable sheeting properly. (Zone 4)
- 4.2.3 Should non-compliance of the landscape and visual impact occur, action in accordance to the event action plan presented in **Appendix H** shall be carried out.

Room 723 & 725. 7/F. Block B. Profit Industrial Building,

: (852)-24508238 1-15 Kwai Fung Crescent, Kwai Fong, : (852)-24508032 Fax Email : mcl@fuaro.com



WASTE MANAGEMENT 5.

5.1 **Audit Requirements**

- The effective management of waste arising during the construction phase will be monitored through the site audit programme. Regular audits and site inspections should be carried out to ensure that the recommended good site practices and other mitigation measures are implemented by the Contractor.
- The audit should look at all aspects of on-site waste management practices including the waste generation, storage, recycling, transport and disposal. The aims of waste audit are:
 - to ensure the waste arising from the works are handled, stored, collected, transferred and disposed of in an environmentally acceptable manner;
 - verify the implementation status and evaluate the effectiveness of the mitigation measures; and
 - to encourage the reuse and recycling of material.

5.2 **Results and Observations**

- 5.2.1 C&D materials and wastes sorting were carried out on site. Receptacles were available for C&D wastes and general refuse collection.
- 5.2.2 The amount of wastes generated by the site activities in the reporting month is shown in Appendix I.
- 5.2.3 The Contractor is advised to properly maintain on site C&D materials and wastes collection. sorting and recording system and maximize reuse / recycle of C&D materials and wastes. The Contractor is reminded to properly maintain the site tidiness and dispose of the wastes accumulated on site regularly and properly.
- The Contractor is reminded that chemical waste containers should be properly treated and stored temporarily in designated chemical waste storage area on site in accordance with the Code of Practice on the Packaging, Labelling and Storage of Chemical Wastes.

Room 723 & 725. 7/F. Block B. Profit Industrial Building,

: (852)-24508238 1-15 Kwai Fung Crescent, Kwai Fong, : (852)-24508032 Fax Hong Kong.. Email : mcl@fugro.com



SITE INSPECTION 6.

6.1 **Site Inspection**

- Site inspections were carried out weekly to monitor the implementation of proper environmental pollution control and mitigation measures for the Project. A summary of the mitigation measures implementation schedule is provided in **Appendix J**.
- In the reporting month, four site inspections were carried out on 7, 14, 20 and 28 September 2017. Two of them, held on 14 and 20 September 2017 were the joint inspections with the IEC, ER, the Contractor and the ET.
- No outstanding issues were reported during the reporting month. Details of observations recorded during the site inspections are summarized in **Appendix M**.
- All the follow-up actions requested by Contractor's ET and IEC during the site inspections were undertaken as reported by the Contractor and confirmed in the following weekly site inspection conducted during the reporting month.

Room 723 & 725. 7/F. Block B. Profit Industrial Building,

: (852)-24508238 1-15 Kwai Fung Crescent, Kwai Fong, : (852)-24508032 Fax Hong Kong.. Email : mcl@fugro.com



7. **ENVIRONMENTAL COMPLAINT AND NON-COMPLIANCE**

7.1 **Environmental Exceedance**

No Action / Limit Level exceedance was recorded for 24-hr TSP and construction noise at KTD1a, KTD2a and KER1b in the reporting month.

7.2 **Complaints, Notification of Summons and Prosecution**

- 7.2.1 No environmental complaint, notification of summons and successful prosecution were received in the reporting month.
- Cumulative complaint log, summaries of complaints, notification of summons and successful prosecutions are presented in Appendix L.

Room 723 & 725. 7/F. Block B. Profit Industrial Building,

: (852)-24508238 1-15 Kwai Fung Crescent, Kwai Fong, : (852)-24508032 Fax Hong Kong.. Email : mcl@fugro.com



8. IMPLEMENTATION STATUS OF ENVIRONMENTAL MITIGATION MEASURES

8.1 **Implementation Status**

8.1.1 The Contractor has implemented environmental mitigation measures and requirements as stated in the EIA Reports, the EP and the EM&A Manuals. The implementation status of the mitigation measures during the reporting month is summarized in Appendix J. Status of required submission under the EP during the reporting period is summarized in **Table 8.1**.

Status of Required Submission under Environmental Permit Table 8.1

Table 6.1 Status of Required Submission under Environmental Permit			
EP Condition	Submission	Submission Date	
EP-337/2009			
Condition 2.3	Management Organization of Main Construction Companies	18/12/2015	
Condition 2.4	Design Drawing of the Project	18/12/2015	
Condition 2.11	Landscape Mitigation Plan(s)	18/12/2015	
Condition 3.3	Monthly EM&A Report (August 2017)	12/09/2017	
EP-339/2009/A			
Condition 2.4	Management Organization of Main Construction Companies	18/12/2015	
Condition 2.5	Design Drawing of the Project	18/12/2015	
Condition 3.3	Monthly EM&A Report (August 2017)	12/09/2017	
EP-451/2013			
Condition 2.3	Management Organization of Main Construction Companies	18/12/2015	
Condition 2.4	Design Drawing of the Project	18/12/2015	
Condition 2.5	Landscape Mitigation Plan(s)	18/12/2015	
Condition 2.10	Supplementary Contamination Assessment Report	18/12/2015	
Condition 3.3	Baseline Monitoring Report	12/02/2016	
Condition 3.4	Monthly EM&A Report (August 2017)	12/09/2017	

Room 723 & 725. 7/F. Block B. Profit Industrial Building,

: (852)-24508238 1-15 Kwai Fung Crescent, Kwai Fong, : (852)-24508032 Fax Hong Kong.. Email : mcl@fugro.com



FUTURE KEY ISSUES 9.

9.1 **Construction Programme for the Next Two Months**

- Installation of sheet pile for drainage works;
- Excavation and laying of drainage pipe and manhole;
- Construction of road base and road pavement:
- Seawall modification works:
- Construction of tunnel box structure:
- D-wall construction works:
- Construction of socketed H-Pile:
- Pumping test; and
- Excavation and ELS construction.

9.2 **Key Issues for the Coming Month**

9.2.1 Potential environmental impacts arising from the above construction activities are mainly associated with construction dust, construction noise, water quality, waste management and landscape and visual impact.

9.3 **Monitoring Schedules for the Next Three Months**

9.3.1 The tentative schedules for environmental monitoring in the coming three months are provided in Appendix E.

Room 723 & 725, 7/F, Block B. Profit Industrial Building,

: (852)-24508238 : (852)-24508032 1-15 Kwai Fung Crescent, Kwai Fong, Fax Email : mcl@fuaro.com



CONCLUSIONS 10.

- 10.1.1 24-hour TSP impact monitoring and construction noise monitoring were carried out in the reporting month, no Action / Limit Level exceedance was recorded during the period.
- 10.1.2 No complaint of air quality was received. Therefore, no impact 1-hour TSP monitoring was conducted in the reporting month.
- 10.1.3 Four environmental site inspections were carried out in the reporting Recommendations on mitigation measures on air quality, water quality, noise, waste management and landscape and visual impact were given to the Contractor for remediating the deficiencies identified during the site inspections.
- 10.1.4 Four weekly Landscape and Visual Site audits were carried out on 7, 14, 20 and 28 September 2017 and two of them, 14 and 28 September 2017 were carried out by a Registered Landscape Architect in the reporting month. The weekly Landscape and Visual Impact reports were counter-signed by IEC as according to the requirement of EM&A Manual (AEIAR-130/2009).
- 10.1.5 Referring to the Contractor's information, no environmental complaint, notification of summons and successful prosecution was received in the reporting month.

10.2 **Comment and Recommendations**

- 10.2.1 The recommended environmental mitigation measures, as proposed in the EIA reports and EM&A Manuals shall be effectively implemented to minimize the potential environmental impacts from the Project. The EM&A programme would effectively monitor the environmental impacts generated from the construction activities and ensure the proper implementation of mitigation measures.
- 10.2.2 According to the environmental audit performed in the reporting month, the following recommendations were made:

Air Quality Impact

- Open stockpilling of C&D materials shall be covered properly. Impermeable sheeting shall be provided.
- Main haul road should be sprayed with water to maintain the entire road surface wet.
- Cement/PFA should be handled in an enclosed area with ventilation system and filter provided.

Construction Noise Impact

No specific observation was identified in the reporting month.

Water Quality Impact

No specific observation was identified in the reporting month.

Chemical and Waste Management

Chemical containers should be properly stored in drip tray.

Land Contamination

No specific observation was identified in the reporting month.

Room 723 & 725, 7/F, Block B, Profit Industrial Building,

: (852)-24508238 1-15 Kwai Fung Crescent, Kwai Fong, Fax : (852)-24508032 Hong Kong.. Email : mcl@fugro.com



Landscape and Visual Impact

Open stockpiling of C&D materials shall be covered properly. Impermeable sheeting shall be provided.

General Condition

No specific observation was identified in the reporting month.

Permit / Licenses

No specific observation was identified in the reporting month.

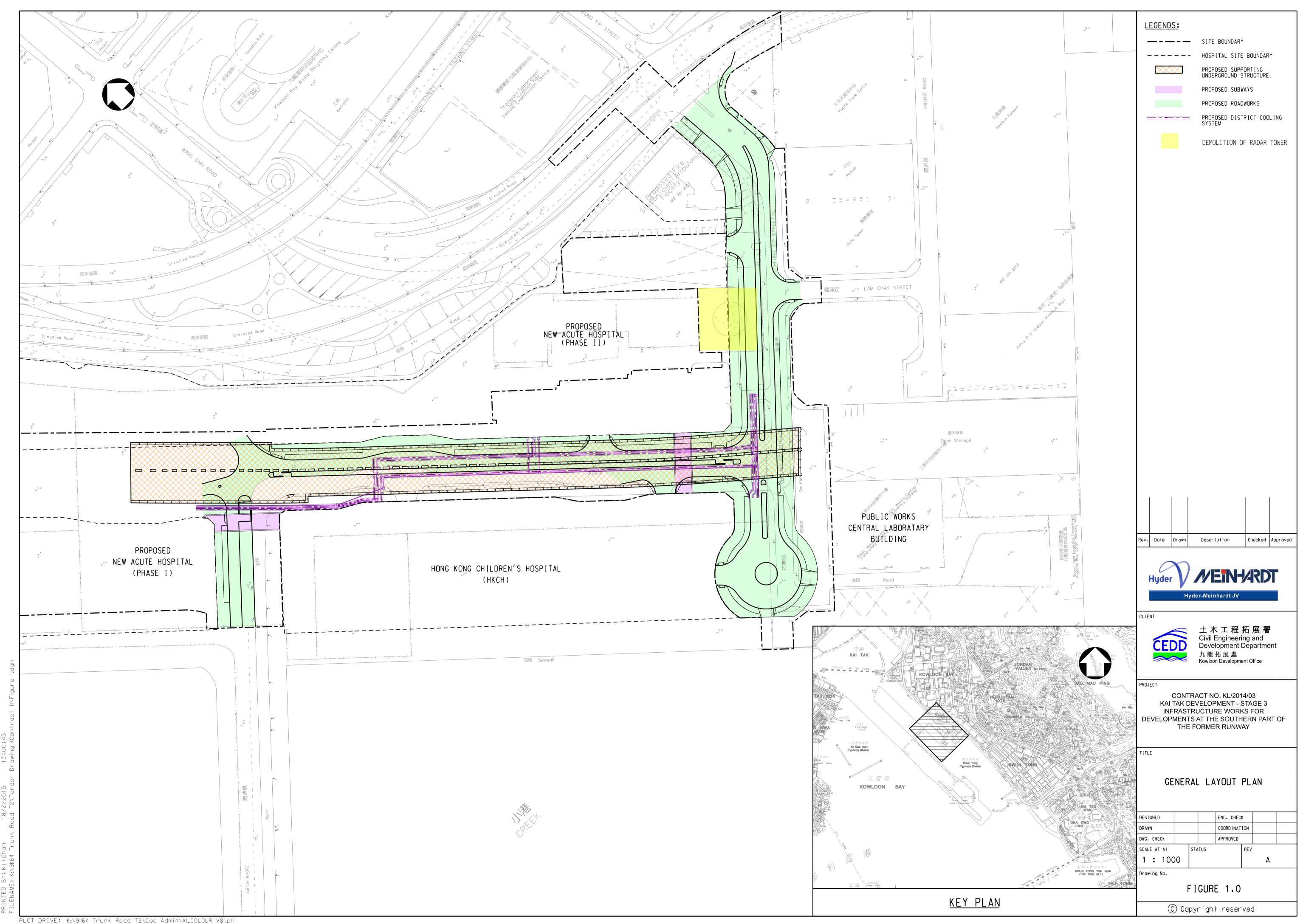
Room 723 & 725, 7/F, Block B,

Profit Industrial Building, 1-15 Kwai Fung Crescent, Kwai Fong, : (852)-24508238 : (852)-24508032 Fax Hong Kong.. Email : mcl@fugro.com



Figure 1

Project General Layout



Room 723 & 725, 7/F, Block B,

Profit Industrial Building, 1-15 Kwai Fung Crescent, Kwai Fong, : (852)-24508238 : (852)-24508032 Fax Hong Kong.. Email : mcl@fugro.com



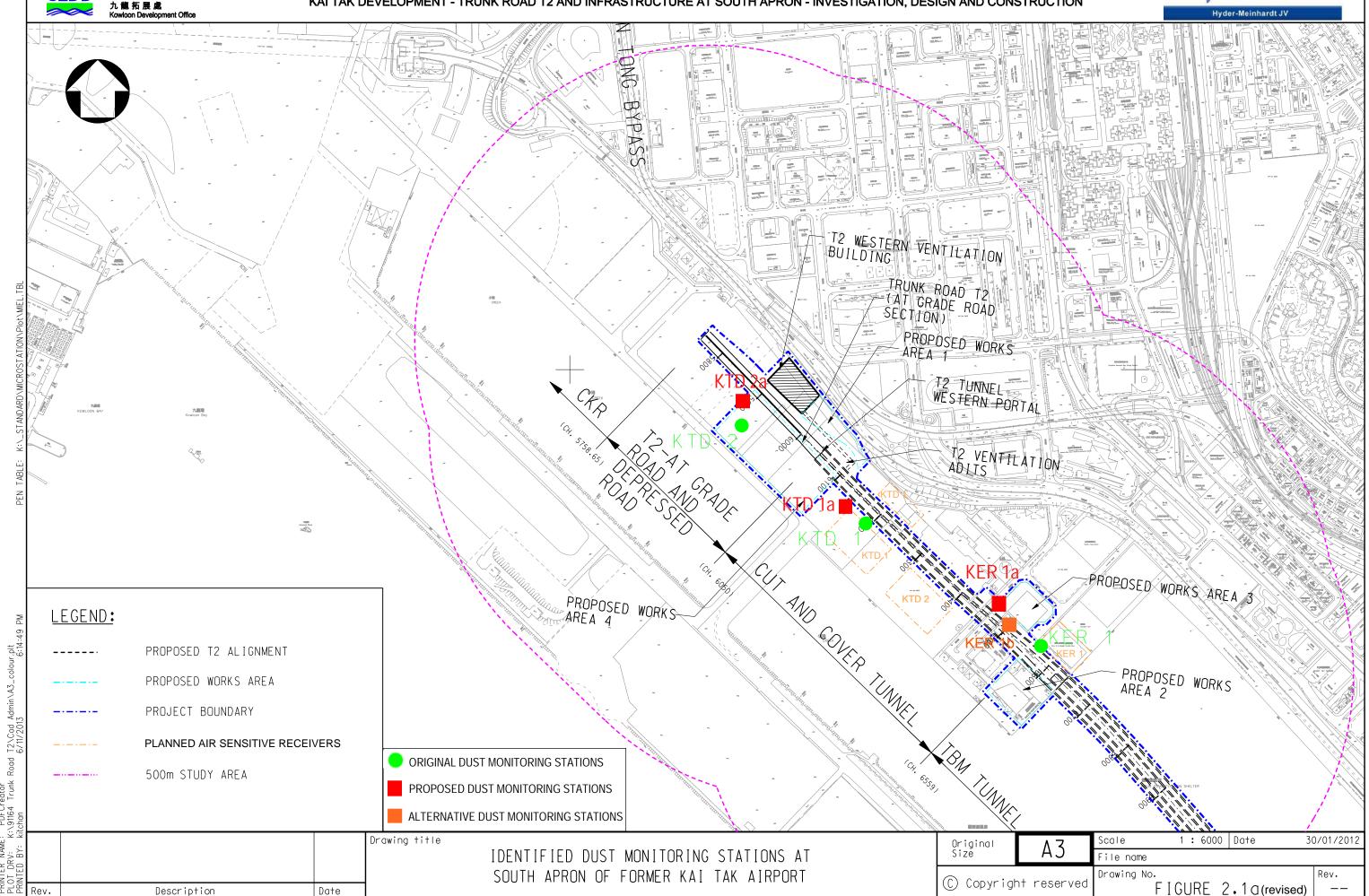
Figure 2

Air and Noise Monitoring Locations

土木工程拓展署
Civil Engineering and
Development Department
九龍拓展處
Kowloon Development Office

AGREEMENT NO. CE 38/2008(HY) KAI TAK DEVELOPMENT - TRUNK ROAD T2 AND INFRASTRUCTURE AT SOUTH APRON - INVESTIGATION, DESIGN AND CONSTRUCTION

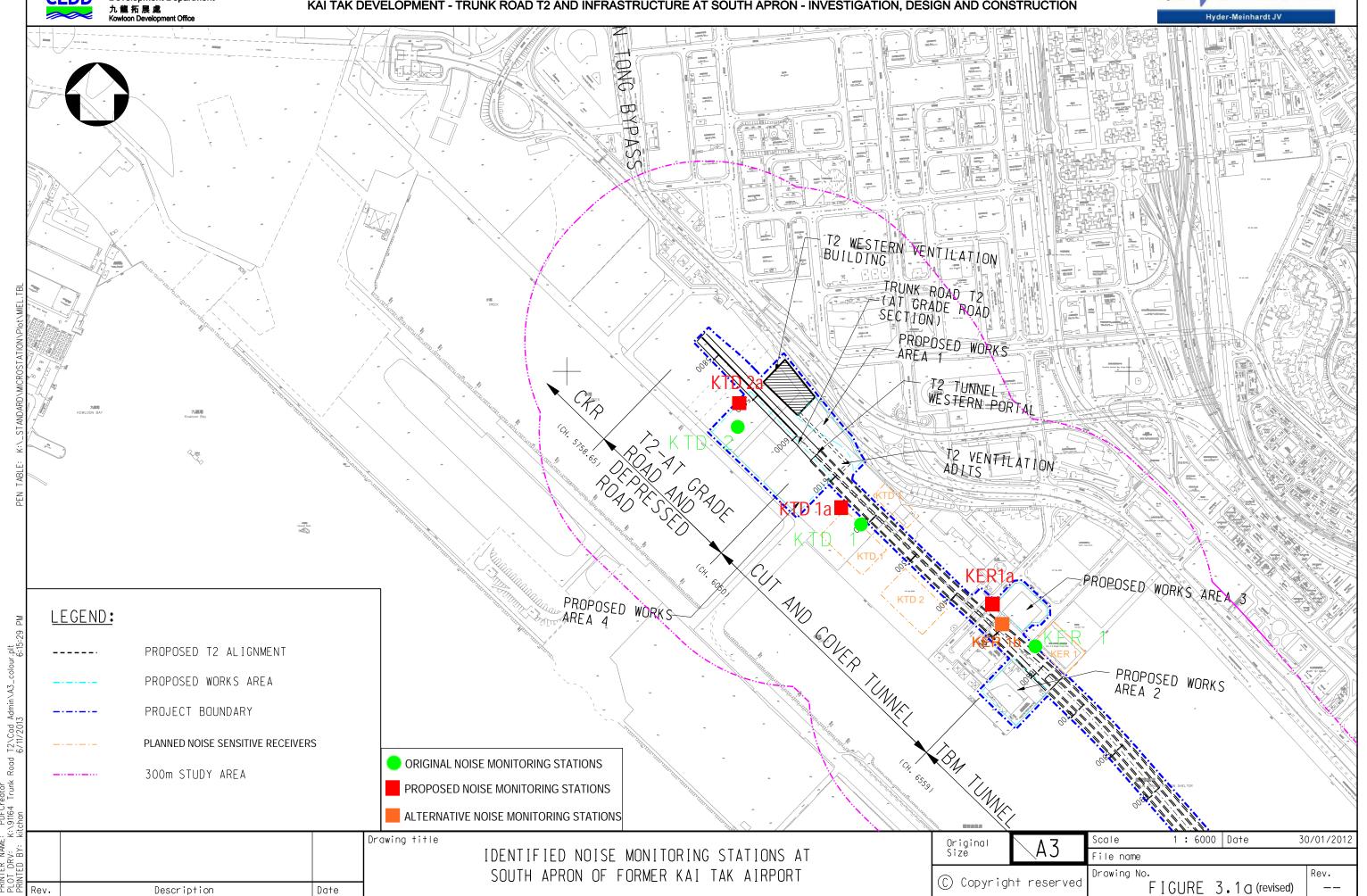




土木工程拓展署
Civil Engineering and
Development Department
九龍拓展處
Kowloon Development Office

AGREEMENT NO. CE 38/2008(HY) KAI TAK DEVELOPMENT - TRUNK ROAD T2 AND INFRASTRUCTURE AT SOUTH APRON - INVESTIGATION, DESIGN AND CONSTRUCTION





Room 723 & 725, 7/F, Block B,

Profit Industrial Building, 1-15 Kwai Fung Crescent, Kwai Fong, : (852)-24508238 : (852)-24508032 Fax Hong Kong.. Email : mcl@fugro.com




Appendix A

Construction Programme

土木工程拓展署 Civil Engineering and Development Department Hyder MEIN-ARDT KL/2014/03 Kai Tak Development - Stage 3 Infrastructure Works for Developments at the Southern Part of the Former Runway CEDD 九龍拓展處 Dur KL/2014/03-Stage 3 Infrastructure Works for Developments at the Southern Par 660 04-Jan-16 A 1190 660 01-Feb-16 A 21-Jun-19 **Project Key Dates** 0 26-Oct-17 26-Oct-17 **Project Completion Date** K-PK-PCD-1200 Section 2 - Demolition of Radar Tower and Guard House within Portions X and P of the Site 26-Oct-17* 0 0 31-Aug-17 31-Aug-17 **Site Handover Date** K-PK-SHD-1100 Portion B 0 31-Aug-17* 129 10-May-17 A 06-Jan-18 **General Submission** 0 21-Aug-17 A 31-Aug-17 A Condition Survey & Construction Impact Assessment Submit condition survey report at HKCH K-DR-PRE-1195 Submit condition survey report at HKCH 14 0 21-Aug-17 A 31-Aug-17 A 84 07-Dec-17 15-Sep-17 **Alternative Design Submission and Approval** Package B06: SUS Top & base slab and intermediate wall from (CH6+220 to CH6+568) 07-Dec-17 84 84 15-Sep-17 K-PA-ADS-1420 Revise & resubmit DDA drawing (SUS Top & Base slab and Intermediate wall from 12-Oct-17 28 28 15-Sep-17 CH6+220 to CH6+568) K-PA-ADS-1430 | Engineer's review and approval 56 13-Oct-17 07-Dec-17 56 06-Jan-18 238 129 14-May-17 A **Major Temporary Works Design** ELS design for construction of SUS from C K-PA-GSP-6820 ELS design for construction of SUS from CH6+220 to CH6+291 in Zone 2 - horizontal 30-Oct-17 05-Sep-17 ELS design for construction of SUS from CH6+291 to CH6+568 in Zone 4 - horizontal members K-PA-GSP-6835 | ELS design for construction of SUS from CH6+291 to CH6+568 in Zone 4 - horizontal 25 14-May-17 A 24-Sep-17 members K-PA-GSP-6840 ELS design for construction of subway A (Bay 1&5) 56 56 12-Nov-17 06-Jan-18 25-Dec-17 K-PA-GSP-6900 Falsework design for construction of top slab of SUS structure 56 56 31-Oct-17 101 10-May-17 A 09-Dec-17 **Major Construction Works Method Statement** 14 29-Jun-17 A K-PA-GSP-7155 Engineer's comments and approval 28 13-Sep-17 Method statement of Excavation and ELS for SUS Construction for Zone 4 K-PA-GSP-7160 Method statement of Excavation and ELS for SUS Construction for Zone 4 07-Sep-17 2.8 8 12-Aug-17 A Engineer's comments and approval K-PA-GSP-7165 Engineer's comments and approval 28 05-Oct-17 28 08-Sep-17 Method statement of Excavation and ELS for SUS Construction for Zone 2 K-PA-GSP-7170 Method statement of Excavation and ELS for SUS Construction for Zone 2 08-Oct-17 28 28 11-Sep-17 Engineer's comments and approva 05-Nov-17 K-PA-GSP-7175 Engineer's comments and approval 28 28 09-Oct-17 Method statement for Construction K-PA-GSP-7450 Method statement for Construction of top slab and base slab of SUS 09-Oct-17 05-Nov-17 28 28 03-Dec-17 K-PA-GSP-7455 Engineer's comments and approval 28 28 06-Nov-17 K-PA-GSP-7460 Method statement for Construction of subway A (Bay 1&5) 28 28 12-Nov-17 09-Dec-17 K-PA-GSP-7495 Engineer's comments and approval 28 14 10-May-17 A 13-Sep-17 380 01-Feb-16 A 14-Sep-18 **Materials Procurement (Major Materials)** ELS struct / waling 75 | 10-Jun-16 A 13-Nov-17 K-PA-MP-1150 Manufacturing & delivery to site 360 75 10-Jun-16 A 13-Nov-17





3 MRP Sep 2017 - Nov 2017

Project ID :21 3MPR Sep -Nov 17 Layout : KL201403 3MRP Page 1 of 7

3 Months Rolling Programme				
Date	Revision	Checked	Approved	
31-Aug-17	Sep 17 - Nov 17			

土木工程拓展署 Civil Engineering and Development Department Hyder MEIN-ARDT KL/2014/03 Kai Tak Development - Stage 3 Infrastructure Works for Developments at the Southern Part of the Former Runway CEDD Orig Dur Water Works 31-Aug-17 K-PA-MP-1050 Manufacturing & delivery to site 180 31-Aug-17 26-Feb-18 25 01-Feb-16 A 24-Sep-17 **Steel H-Pile** K-PA-MP-1250 Manufacturing & delivery to site 24-Sep-17 420 25 01-Feb-16 A 14-Sep-18 **Chilled Water Pipes - DCS** 380 06-Feb-17 A K-PA-MP-1350 Manufacturing & delivery to site 14-Sep-18 380 06-Feb-17 A 660 11-Mar-16 A 21-Jun-19 **Prelimiaries** K-DR-PRE-1800 Submission of time-lapsed photographs and video 660 11-Mar-16 A 21-Jun-19 358 21-Jun-17 A 14-Nov-18 **Barge Loading Facilities** K-DR-PRE-1480 Operation of temporary barging point 358 21-Jun-17 A 14-Nov-18 63 25-Apr-16 A 01-Nov-17 **Instrumentation and Monitoring Eastbound Instrumentation and Monitoring** 34 14-Sep-17 25-Oct-17 34 34 14-Sep-17 25-Oct-17 Inclinometer (INC) Installation of INC at Zone 2 K-IM-INC-1320 Installation of INC at Zone 2 14-Oct-17 25-Oct-17 10 Installation of INC at Zone 4 (CH6+467 to CH6+540) K-IM-INC-1335 Installation of INC at Zone 4 (CH6+467 to CH6+540) 25-Sep-17 10 14-Sep-17 Installation of INC at Zone 4 (CH6+540 to CH6+568) K-IM-INC-1340 Installation of INC at Zone 4 (CH6+540 to CH6+568) 10 26-Sep-17 09-Oct-17 01-Nov-17 **Westbound Instrumentation and Monitoring** 31 23-Sep-17 Extensomter (EXT) 20-Oct-17 01-Nov-17 10 10 K-IM-EXT-1360 Installation of EXT at Zone 2 Installation of EXT at Zone 2 10 10 20-Oct-17 01-Nov-17 27-Oct-17 Piezometer/Standpipe (PZR) 10 10 17-Oct-17 K-IM-PZR-1360 Installation of PZR at Zone 2 17-Oct-17 27-Oct-17 10 10 Inclinometer (INC) 25 25 23-Sep-17 24-Oct-17 K-IM-INC-1360 Installation of INC at Zone 2 13-Oct-17 24-Oct-17 10 ■ Installation of INC at Zone 4 (CH6+467 to CH6+540) K-IM-INC-1375 Installation of INC at Zone 4 (CH6+467 to CH6+540) 10 23-Sep-17 06-Oct-17 Installation of INC at Zone 4 (CH6+540 to CH6+568) K-IM-INC-1380 Installation of INC at Zone 4 (CH6+540 to CH6+568) 10 07-Oct-17 18-Oct-17 10 31-Aug-17 09-Sep-17 **Crack Meters** Installation of Crack Meters at HKCH K-IM-CRM-1010 Installation of Crack Meters at HKCH 09-Sep-17 10 10 31-Aug-17 **Tilt Monitoring Tile Plates** 12 25-Apr-16 A 11-Sep-17



K-IM-TMT-1000 Tilt Monitoring near PWCL

Roadwork and Drainage Works

Section 1 of the Works-Remainder of the Works



310

12 25-Apr-16 A

121 30-Aug-17 A

121 121 30-Aug-17 A 29-Dec-17

3 MRP Sep 2017 - Nov 2017

Project ID :21 3MPR Sep -Nov 17 Layout : KL201403 3MRP Page 2 of 7

3 Months Rolling Programme				
Date	Revision	Checked	Approved	
31-Aug-17	Sep 17 - Nov 17			

11-Sep-17 29-Dec-17

土木工程拓展署 Civil Engineering and Development Department Hyder MEIN-ARDT KL/2014/03 Kai Tak Development - Stage 3 Infrastructure Works for Developments at the Southern Part of the Former Runway CEDD Orig Dur **Road D4-4 (Cheung Yip Street)** 121 30-Aug-17 A Drainage Works (CH100 to CH240) 45 45 07-Oct-17 29-Nov-17 K-01-RWS-9351 Installation of Sheet Pile for Drainage Works (M102 to M105) 20-Oct-17 12 12 07-Oct-17 Excavation of Drainage Pipe and Manhole K-01-RWS-9352 | Excavation of Drainage Pipe and Manhole (M102 to M105) 8 21-Oct-17 31-Oct-17 K-01-RWS-9353 Laying Drainage Pipe and Construction Manhole (M102 to M105) 25 01-Nov-17 29-Nov-17 25 CH240 - CH400 Northbound 99 29-Dec-17 99 30-Aug-17 A **Sewerage Works** 40 31-Aug-17 18-Oct-17 Excavation of Sewerage Pipe and Manhole (Site 3C1-1) K-01-RWS-9815 Excavation of Sewerage Pipe and Manhole (Site 3C1-1) 06-Sep-17 6 6 31-Aug-17 Laying Sewerage Pipe and Manhole (Site 3C1-1) K-01-RWS-9820 Laying Sewerage Pipe and Manhole (Site 3C1-1) 03-Oct-17 22 22 07-Sep-17 ■ Backfilling Sewerage Pipe and Manhole (Site 3C1-1) K-01-RWS-9830 Backfilling Sewerage Pipe and Manhole (Site 3C1-1) 12 12 04-Oct-17 18-Oct-17 Laying of Drainage Pipe and Construction of Manhole (M208 to M209) 11-Sep-17 10 30-Aug-17 A Laying Drainage Pipe and Construction Manhole (M208 to M209) 04-Sep-17 K-01-RWS-9840 Laying Drainage Pipe and Construction Manhole (M208 to M209) 4 30-Aug-17 A ■ Backfilling Drainage Pipe and Manhole (M208 to M209) K-01-RWS-9850 Backfilling Drainage Pipe and Manhole (M208 to M209) 6 6 05-Sep-17 11-Sep-17 Laying of Drainage Pipe and Construction of Manhole (M209 to M210) 20 13-Oct-17 19-Sep-17 Excavation of Drainage Pipe and Manhole (M209 to M210) K-01-RWS-9895 Excavation of Drainage Pipe and Manhole (M209 to M210) 27-Sep-17 19-Sep-17 Laying Drainage Pipe and Construction Manhole (M209 to M210) K-01-RWS-9900 Laying Drainage Pipe and Construction Manhole (M209 to M210) 6 28-Sep-17 06-Oct-17 Backfilling Drainage Pipe and Manhole (M209 to M210) K-01-RWS-9910 Backfilling Drainage Pipe and Manhole (M209 to M210) 13-Oct-17 07-Oct-17 Laying of Drainage Pipe and Construction of Manhole (M210 to M213) 22-Nov-17 33 33 14-Oct-17 Excavation of Drainage Pipe and Manhole (M210 to N K-01-RWS-9925 Excavation of Drainage Pipe and Manhole (M210 to M213) 14-Oct-17 23-Oct-17 K-01-RWS-9930 Laying Drainage Pipe and Construction Manhole (M210 to M213) 06-Nov-17 15-Nov-17 K-01-RWS-9940 Backfilling Drainage Pipe and Manhole (M210 to M213) 22-Nov-17 16-Nov-17 Road Works 40 40 11-Nov-17 29-Dec-17 K-01-RWS-9440 Construction of Road Base and Road Pavement 40 11-Nov-17 29-Dec-17 Seawall Modification Works 03-Nov-17 36 36 29-Sep-17 Rermoval of Seawall block 'A' K-01-RWS-9710 Rermoval of Seawall block 'A' 5 29-Sep-17 06-Oct-17 ■ Installation of Last DN2100 dirainage pipe and blinding layer K-01-RWS-9750 Installation of Last DN2100 dirainage pipe and blinding layer 11-Oct-17 06-Oct-17 Concreting for surrounding of drainage pipe 16-Oct-17 K-01-RWS-9755 | Concreting for surrounding of drainage pipe 5 11-Oct-17 Concreting for the seawall K-01-RWS-9756 | Concreting for the seawall 16-Oct-17 21-Oct-17 ■ AI test and CCTV test for drainage pipe K-01-RWS-9770 AI test and CCTV test for drainage pipe 28-Oct-17 29-Oct-17 ■ Backfilling of Drianage pipe near seav K-01-RWS-9780 Backfilling of Drianage pipe near seawall 02-Nov-17 01-Nov-17



K-01-RWS-9790 | Maintance department handover inspection



3 MRP Sep 2017 - Nov 2017

03-Nov-17

02-Nov-17

Project ID :21 3MPR Sep -Nov 17 Layout : KL201403 3MRP Page 3 of 7

3 Months Rolling Programme				
Date	Revision	Checked	Approved	
31-Aug-17	Sep 17 - Nov 17			

■ Maintance department handover inspe

土木工程拓展署 Civil Engineering and Development Department Hyder MEIN-ARDT KL/2014/03 Kai Tak Development - Stage 3 Infrastructure Works for Developments at the Southern Part of the Former Runway CEDD 87 15-Oct-16 A 13-Dec-17 Section 1A of the Works -Construction of Supporting Underground Structure (Alternativ 08-Dec-17 83 15-Jun-17 A SUS and Ventilation Adits from CH6+150 to CH6+220 in Zone 1 08-Dec-17 83 15-Jun-17 A **Construction of Tunnel Box Structure** SUS Bay 1 (Ch6150-Ch6167.5) 76 15-Jun-17 A 30-Nov-17 163 ■ Backfilling with Sand to Formation Level of Service Adit K-1A-SV1-8210 Backfilling with Sand to Formation Level of Service Adit 5 26-Jun-17 A 05-Sep-17 Construction of VA1 and VA3 Side Wall and base slab of SA K-1A-SV1-8240 | Construction of VA1 and VA3 Side Wall and base slab of SA 22-Sep-17 15 15-Jun-17 A Installation of Re-porp Struct inside VA1, VA2, VA3 and SA K-1A-SV1-8250 Installation of Re-porp Struct inside VA1, VA2, VA3 and SA 4 23-Sep-17 27-Sep-17 Backfilling with Sand and Casting Mass Concrete between VA1, VA2 and SA K-1A-SV1-8260 Backfilling with Sand and Casting Mass Concrete between VA1, VA2 and SA 28-Sep-17 5 23-Sep-17 Removal of Strut S4 K-1A-SV1-8270 Removal of Strut S4 04-Oct-17 4 29-Sep-17 ■ Erection of Scaffold and Formwork for Base Slab Construction (insid K-1A-SV1-8290 | Erection of Scaffold and Formwork for Base Slab Construction (inside VA1 and VA3) 06-Oct-17 13-Oct-17 Backfilling with Sand to Formation Level K-1A-SV1-8300 Backfilling with Sand to Formation Level 20-Oct-17 6 14-Oct-17 6 K-1A-SV1-8320 Construction of Base Slab 12 21-Oct-17 04-Nov-17 12 Removal of Strut S3 09-Nov-17 K-1A-SV1-8330 Removal of Strut S3 4 06-Nov-17 K-1A-SV1-8350 | Side Wall and Intermediate Wall Construction 21-Nov-17 10 10-Nov-17 K-1A-SV1-8360 | Erection of Scaffold and Installation of Re-prop Struct inside W/B and E/B 30-Nov-17 22-Nov-17 SUS Bay 4 (Ch6202.5-Ch6220) 11-Sep-17 04-Oct-17 Construction of VA2 Wall Structure K-1A-SV1-9105 | Construction of VA2 Wall Structure 21-Sep-17 10 11-Sep-17 Strip Formwork and Remedial Works for Waterproofing K-1A-SV1-9115 Strip Formwork and Remedial Works for Waterproofing 04-Oct-17 10 10 22-Sep-17 SUS Bay 3 (Ch6185-Ch6202.5) 20 20 11-Sep-17 04-Oct-17 Construction of VA2 Wall Structure K-1A-SV1-9165 | Construction of VA2 Wall Structure 10 11-Sep-17 21-Sep-17 10 Strip Formwork and Remedial Works for Waterproofing K-1A-SV1-9175 Strip Formwork and Remedial Works for Waterproofing 04-Oct-17 10 22-Sep-17 SUS Bay 2 (Ch6167.5-Ch6185) 74 74 11-Sep-17 08-Dec-17 Construction of VA2 Wall Structure K-1A-SV1-8870 Construction of VA2 Wall Structure 19-Sep-17 11-Sep-17 Strip Formwork and Remedial Works for Waterproofing K-1A-SV1-8880 Strip Formwork and Remedial Works for Waterproofing 3 22-Sep-17 20-Sep-17 Backfilling with Sand and Removal part of SV1 K-1A-SV1-8890 Backfilling with Sand and Removal part of SV1 4 25-Sep-17 28-Sep-17 ■ Installation of Precast Concrete Slab for Base Slab Constriction K-1A-SV1-8900 Installation of Precast Concrete Slab for Base Slab Construction 30-Sep-17 2 29-Sep-17 Casting Blinding Layer (No-Fine) and Laying Waterproofing Works K-1A-SV1-8910 Casting Blinding Layer (No-Fine) and Laying Waterproofing Works 07-Oct-17 4 03-Oct-17 Construction of Base Slab K-1A-SV1-8920 Construction of Base Slab 09-Oct-17 14-Oct-17 Removal of Strut S3 K-1A-SV1-8930 Removal of Strut S3 4 16-Oct-17 19-Oct-17



K-1A-SV1-8950 | Construction of Side Wall Construction

K-1A-SV1-8960 | Erection of Scaffold and Installation of Re-prop Struct inside W/B and E/B



3 MRP Sep 2017 - Nov 2017

01-Nov-17

10-Nov-17

20-Oct-17

02-Nov-17

8

Project ID :21 3MPR Sep -Nov 17 Layout : KL201403 3MRP Page 4 of 7

3 Months Rolling Programme				
Date	Revision	Checked	Approved	
31-Aug-17	Sep 17 - Nov 17			

Construction of Side Wall Construction

Erection of Scaffold and In

土木工程拓展署 Civil Engineering and Development Department Hyder MEIN-ARDT KL/2014/03 Kai Tak Development - Stage 3 Infrastructure Works for Developments at the Southern Part of the Former Runway CEDD Orig Dur Dur K-1A-SV1-8970 Removal of Strut S2 11-Nov-17 15-Nov-17 4 K-1A-SV1-8990 | Constriction of Top Slab 20 16-Nov-17 08-Dec-17 20 08-Dec-17 SUS and Ventilation Adits from CH6+220 to CH6+291 in Zone 2 81 15-Oct-16 A 12-Oct-17 E/B Construction of D-Wall 30 15-Oct-16 A Construction of D-wall Eastbound (CH6+241 to CH6+247 K-1A-SV2-2700 Construction of D-wall Eastbound (CH6+241 to CH6+247) 10 10 06-Sep-17 16-Sep-17 Testing of D-wall (Sonic test and IC) K-1A-SV2-2750 Testing of D-wall (Sonic test and IC) 20 20 15-Oct-16 A 28-Sep-17 K-1A-SV2-2800 Toe Grouting Works 20 18-Sep-17 12-Oct-17 27-Nov-17 **Construction of Socketed H-Pile** 53 23-Sep-17 Installation of Socketted H-piles (CH6+220 to CH6-K-1A-SV2-3300 Installation of Socketted H-piles (CH6+220 to CH6+248) 24-Oct-17 25 25 23-Sep-17 Implementation of stage 1A Shing Cheong K-1A-SV2-3310 Implementation of stage 1A Shing Cheong Road diversion 5 25-Oct-17 31-Oct-17 Excavation and trim Dwall 10-Nov-17 K-1A-SV2-3320 Excavation and trim Dwall for construction of temporary decking 9 01-Nov-17 K-1A-SV2-3330 Installation of first layer of strut 16-Nov-17 5 11-Nov-17 Constru K-1A-SV2-3340 Construction of temporary decking at Zone 2 6 17-Nov-17 23-Nov-17 6 K-1A-SV2-3350 Implementation of stage 2A Shing Cheong Road diversion 27-Nov-17 24-Nov-17 K-1A-SV2-3400 Installation of Socketted H-piles (CH6+248 to CH6+265) 17-Nov-17 20 20 25-Oct-17 W/B Construction of D-Wall in TTA Stage 2 38 07-Aug-17 A 18-Oct-17 Construction of D-wall Westbound (CH6+220 to CH6+241) K-1A-SV2-4500 Construction of D-wall Westbound (CH6+220 to CH6+241) 25 22-Sep-17 10 07-Aug-17 A Testing of D-wall (Sonic test and IC) K-1A-SV2-4600 Testing of D-wall (Sonic test and IC) 28 28 02-Sep-17 06-Oct-17 K-1A-SV2-4700 Toe Grouting Works 30 30 12-Sep-17 18-Oct-17 05-Dec-17 30 01-Nov-17 **Pumping Test** K-1A-SV2-6000 Installation of Dewatering Well, Observation Well and Recharging Well in Zone 2 17-Nov-17 15 01-Nov-17 Initial Dewater K-1A-SV2-6100 Initial Dewatering to verify the Discharge Rates of Wells for Pumping Test for Excavation in 18-Nov-17 18-Nov-17 Dewateri K-1A-SV2-6110 Dewatering to Required Levels and Maintained for 48 Hours for Pumping Test for 22-Nov-17 3 20-Nov-17 Excavation in Zone 2 25-Nov-17 Grou K-1A-SV2-6120 Ground Water Recovery Stage for Pumping Test for Excavation in Zone 2 23-Nov-17 K-1A-SV2-6130 Review stage for Pumping test for excavation in Zone 2 1 27-Nov-17 27-Nov-17 K-1A-SV2-6140 Review Report for Pumping test for excavation in Zone 2 28-Nov-17 05-Dec-17 08-Dec-17 **Excavation and ELS Construction** 18-Nov-17 K-1A-SV2-6200 Excavation and Lateral Support (S1) to +1.95mPD 18 18-Nov-17 08-Dec-17 80 16-Aug-17 A 05-Dec-17 SUS Structure from CH6+291 to 6+467 in Zone 3 **Construction of Socketed H-Pile** 40 31-Aug-17 18-Oct-17 Trimming Pile Head at Cut-off Level K-1A-SV3-3600 Trimming Pile Head at Cut-off Level 40 40 31-Aug-17 18-Oct-17 Project ID:21 3MPR Sep -Nov 17





3 MRP Sep 2017 - Nov 2017

Project ID :21 3MPR Sep -Nov 1 Layout : KL201403 3MRP Page 5 of 7

3 Months Rolling Programme				
Date	Revision	Checked	Approved	
31-Aug-17	Sep 17 - Nov 17			

土木工程拓展署 Civil Engineering and Development Department Hyder MEIN-ARDT KL/2014/03 Kai Tak Development - Stage 3 Infrastructure Works for Developments at the Southern Part of the Former Runway CEDD Orig Dur Dur **Excavation and ELS Construction** 80 16-Aug-17 A Installation of Steel Bridge for Temporary Vehicular Access at CH6+325 K-1A-SV3-5530 Installation of Steel Bridge for Temporary Vehicular Access at CH6+325 08-Sep-17 10 8 16-Aug-17 A Laying Sheetpiles and Concreting for Temporary Vehicular Access at CH6+325 K-1A-SV3-5540 Laying Sheetpiles and Concretng for Temporary Vehicular Access at CH6+325 10 25-Aug-17 A 15-Sep-17 Miscellaneous Activities for Temporary Vehicular Access at CH6+325 K-1A-SV3-5550 Miscellaneous Activities for Temporary Vehicular Access at CH6+325 5 21-Sep-17 16-Sep-17 Excavation and Lateral Support (S2A) to +0.2mPD (CH6+291 to CH6+330) K-1A-SV3-7444 Excavation and Lateral Support (S2A) to +0.2mPD (CH6+291 to CH6+330) 12 22-Sep-17 07-Oct-17 12 Excavation and Lateral Support (S4A) to -1.52mPD (CH6+ 19-Oct-17 K-1A-SV3-7446 Excavation and Lateral Support (S4A) to -1.52mPD (CH6+291 to CH6+330) 10 10 09-Oct-17 Excavation and Lateral Suppor K-1A-SV3-7448 | Excavation and Lateral Support (S5A) to -6.47mPD (CH6+291 to CH6+330) 15 20-Oct-17 07-Nov-17 24-Nov-17 K-1A-SV3-7450 Excavation and Lateral Support (S6) to -9.4mPD (CH6+291 to CH6+330) 15 08-Nov-17 Construction of temporary steel decking and platfo K-1A-SV3-7456 Construction of temporary steel decking and platforms along the westbound diaphram walls 27 27 22-Sep-17 25-Oct-17 Excavation and Lateral Support K-1A-SV3-7458 Excavation and Lateral Support (S1A) to +1.25mPD (CH6+330 to CH6+370) 10 10 26-Oct-17 07-Nov-17 K-1A-SV3-7460 Excavation and Lateral Support (S2A) to -0.95mPD (CH6+330 to CH6+370) 12 12 08-Nov-17 21-Nov-17 05-Dec-17 K-1A-SV3-7462 Excavation and Lateral Support (S4A) to -3.41mPD (CH6+330 to CH6+370) 12 12 22-Nov-17 Excavation and Lateral Support (S2A) to -2.75mPD (CH6+370 to CH6+443) K-1A-SV3-7474 | Excavation and Lateral Support (S2A) to -2.75mPD (CH6+370 to CH6+443) 23 20 25-Aug-17 A 22-Sep-17 Excavation and Lateral Support (S4A) to -7.25mP 25-Oct-17 K-1A-SV3-7476 | Excavation and Lateral Support (S4A) to -7.25mPD (CH6+370 to CH6+443) 26 23-Sep-17 K-1A-SV3-7478 Excavation and Lateral Support (S5A) to -12.25mPD (CH6+370 to CH6+443) 30 30 26-Oct-17 30-Nov-17 ◆ Miscellaneous Activities for Temporary Vehicul K-1A-SV3-7486 Miscellaneous Activities for Temporary Vehicular Access at CH6+482 27-Oct-17 0 Excavation and Lateral Supp 09-Nov-17 K-1A-SV3-7488 Excavation and Lateral Support (S1) to +1.25mPD (CH6+443 to CH6+467) 10 30-Oct-17 Excavation K-1A-SV3-7490 Excavation and Lateral Support (S2) to -2.25mPD (CH6+443 to CH6+467) 10 10 10-Nov-17 21-Nov-17 K-1A-SV3-7492 Excavation and Lateral Support (S3) to -5.25mPD (CH6+443 to CH6+467) 10 10 22-Nov-17 02-Dec-17 187 87 27-Feb-17 A 13-Dec-17 SUS Structure from CH6+467 to 6+568 in Zone 4 E/B Construction of D-Wall 19 27-Feb-17 A 21-Sep-17 Testing of D-wall (Sonic test and IC) (CH6+510 to CH6+560) K-1A-SV4-2450 Testing of D-wall (Sonic test and IC) (CH6+510 to CH6+560) 18 10 27-Feb-17 A 11-Sep-17 K-1A-SV4-2460 Toe Grouting Works 14 05-Aug-17 A 21-Sep-17 **Construction of Socketed H-Pile** 12-Sep-17 26-Sep-17 Installation of Socketted H-piles (CH6+560 to CH6+565) K-1A-SV4-3600 Installation of Socketted H-piles (CH6+560 to CH6+565) 13 12-Sep-17 26-Sep-17 19 12-Apr-17 A 21-Sep-17 W/B and End Construction of D-Wall in TTA Stage 1A Construction of D-wall (CH6+560 to CH6+568) & end wall at CH6+568 K-1A-SV4-4700 Construction of D-wall (CH6+560 to CH6+568) & end wall at CH6+568 55 10 06-Jul-17 A 11-Sep-17 Testing of D-wall (Sonic test and IC) (CH6+467 to CH6+510) K-1A-SV4-4745 Testing of D-wall (Sonic test and IC) (CH6+467 to CH6+510) 12 12 12-Apr-17 A 13-Sep-17



K-1A-SV4-4760 Toe Grouting Works

Pumping Test

K-1A-SV4-4750 Testing of D-wall (Sonic test and IC) (CH6+510 to CH6+568 and End Wall)



18

18 19-Apr-17 A

16 22-Jul-17 A 33 19-Aug-17 A

3 MRP Sep 2017 - Nov 2017

20-Sep-17

21-Sep-17

10-Oct-17

Project ID :21 3MPR Sep -Nov 17 Layout : KL201403 3MRP Page 6 of 7

3 Months Rolling Programme				
Date	Revision	Checked	Approved	
31-Aug-17	Sep 17 - Nov 17			

Testing of D-wall (Sonic test and IC) (CH6+510 to CH6+568 and End Wall

KL/2014/03 Kai Tak Development - Stage 3 Infrastructure Works for Developments at the Southern Part of the Former Runway Hyder / MEINHARDT Dur K-1A-SV4-5000 Installation of Dewatering Well, Observation Well and Recharging Well at CH6+467 to Installation of Dewatering Well, Observation Well and Recharging Well at CH6+467 to CH 25 19-Aug-17 A 28-Sep-17 Installation of Dewatering Well, Observation Well and Recharging Well at CH6+550 to CH6+568 K-1A-SV4-5005 Installation of Dewatering Well, Observation Well and Recharging Well at CH6+550 to 20-Sep-17 8 12-Sep-17 ■ Initial Dewatering to verify the Discharge Rates of Wells for Pumping Test for Excavation in Zone 4 K-1A-SV4-5100 Initial Dewatering to verify the Discharge Rates of Wells for Pumping Test for Excavation in 21-Sep-17 21-Sep-17 Dewatering to Required Levels and Maintained for 48 Hours for Pumping Test for Excavation in K-1A-SV4-5110 Dewatering to Required Levels and Maintained for 48 Hours for Pumping Test for 25-Sep-17 3 22-Sep-17 Excavation in Zone 4 Ground Water Recovery Stage for Pumping Test for Excavation in Zone 4 K-1A-SV4-5120 Ground Water Recovery Stage for Pumping Test for Excavation in Zone 4 28-Sep-17 3 26-Sep-17 Review stage for Pumping test for excavation in Zone 4 29-Sep-17 K-1A-SV4-5130 Review stage for Pumping test for excavation in Zone 4 29-Sep-17 Review Report for Pumping test for excavation in Zone 4 K-1A-SV4-5140 Review Report for Pumping test for excavation in Zone 4 7 30-Sep-17 10-Oct-17 13-Dec-17 **Excavation and ELS Construction** 82 25-Aug-17 A Excavation and Triming Dwall to +2.0mPD for Temporary Bridge at CH6+482 K-1A-SV4-5500 Excavation and Triming Dwall to +2.0mPD for Temporary Bridge at CH6+482 6 25-Aug-17 A 12-Sep-17 ■ Breaking Bulging for Temporary Vehicular Access at CH6+482 K-1A-SV4-5510 Breaking Bulging for Temporary Vehicular Access at CH6+482 13-Sep-17 15-Sep-17 3 Installation of Lateral Support for Temporary Vehicular Access at CH6+482 26-Sep-17 K-1A-SV4-5520 Installation of Lateral Support for Temporary Vehicular Access at CH6+482 16-Sep-17

10 27-Sep-17

0 31-Aug-17

0 31-Aug-17

 Laying Sheetpiles and Concreting for Temporary Vehicula K-1A-SV4-5540 Laying Sheetpiles and Concretng for Temporary Vehicular Access at CH6+482 10 10 11-Oct-17 21-Oct-17 Miscellaneous Activities for Temporary Vehicul K-1A-SV4-5550 | Miscellaneous Activities for Temporary Vehicular Access at CH6+482 27-Oct-17 23-Oct-17 Breaking existing concrete slab / Excavation to +2.5mPD from CH6+4 Breaking existing concrete slab / Excavation to +2.5mPD from CH6+467 to CH6+530 12-Oct-17 K-1A-SV4-5555 17 17 25-Aug-17 A Excavation and Lateral Support (S1) to +0. K-1A-SV4-5600 Excavation and Lateral Support (S1) to +0.84mPD 14 13-Oct-17 30-Oct-17 Excavation K-1A-SV4-5650 Excavation and Lateral Support (S2) to -4.20mPD 20-Nov-17 18 18 31-Oct-17 13-Dec-17 K-1A-SV4-5700 Excavation and Lateral Support (S3) to -9.20mPD 20 20 21-Nov-17 0 31-Aug-17 31-Aug-17 Section 4B of the Works- Construction of Subway B (Subject to Excision) 0 31-Aug-17 31-Aug-17 Bay 1 & 2 K-4B-BAY-3100 Handover of Portion B 31-Aug-17* 0

31-Aug-17

10-Oct-17


28-Nov-17 Section 5 of the Works-Completion of All Landscape Softworks 90 31-Aug-17 Procurement of plant species 28-Nov-17 90 31-Aug-17 21-Jun-19 660 04-Jan-16 A Section 7 of the Works-Preservation and Protection of Existing Trees Section 7 of the Works-Preservation and Protection of Existing Trees K-07-001-1000 1200 660 04-Jan-16 A 21-Jun-19 0 31-Aug-17 31-Aug-17 **Sections Completion Date** Completion of Section 2-Demolition of Radar Tower and Guard House Completion of Section 2-Demolition of Radar Tower and Guard House K-PK-SCC-2100 31-Aug-17 0



Bay 3 & 4

K-1A-SV4-5530 Installation of Steel Bridge for Temporary Vehicular Access at CH6+482

K-4B-BAY-2480 Interface Connection Details for HKCN of subway B



3 MRP Sep 2017 - Nov 2017 Page 7 of 7

Project ID:21 3MPR Sep -Nov 17 Layout: KL201403 3MRP Page 7 of 7

Interface Connection Details for HKCN of subway B

3 Months Rolling Programme						
Date Revision Checked Approved						
31-Aug-17	Sep 17 - Nov 17					

土木工程拓展署 Civil Engineering and Development Department

九龍拓展處

CEDD

Installation of Steel Bridge for Temporary Vehicular Access at CH6+482

Room 723 & 725, 7/F, Block B,

Profit Industrial Building, 1-15 Kwai Fung Crescent, Kwai Fong, : (852)-24508238 : (852)-24508032 Fax Hong Kong.. Email : mcl@fugro.com

MateriaLab

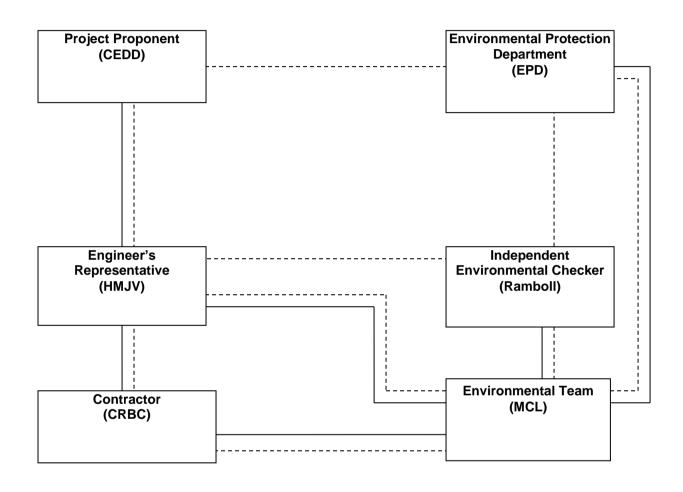
Appendix B

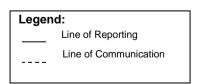
Project Organization Chart

Room 723 & 725, 7/F, Block B, Profit Industrial Building,

: (852)-24508238 : (852)-24508032 Tel 1-15 Kwai Fung Crescent, Kwai Fong, Fax Hong Kong.. Email : mcl@fugro.com







Room 723 & 725, 7/F, Block B,

Profit Industrial Building, 1-15 Kwai Fung Crescent, Kwai Fong, : (852)-24508238 : (852)-24508032 Fax Hong Kong.. Email : mcl@fugro.com



Appendix C

Action and Limit Levels for Air Quality and Noise

Room 723 & 725, 7/F, Block B, Profit Industrial Building,

: (852)-24508238 : (852)-24508032 1-15 Kwai Fung Crescent, Kwai Fong, Fax

Hong Kong.. Email : mcl@fugro.com



Action and Limit Levels for 24-hr TSP and 1-hr TSP

Parameter	Monitoring Station	Action Level (μg/m³)	Limit Level (µg/ m³)
24 hr TCD	KTD1a	177	
24-hr TSP	KTD2a	157	260
(µg/m³)	KER1b	172	
*1-hr TSP	KTD1a	285	
	KTD2a	279	500
(µg/m³)	KER1b	295	

Note:

Action and Limit Levels for Construction Noise, Leq (30min), dB(A)

Time Period	Location	Action	Limit
0700-1900 hrs on normal weekdays	KTD1a KTD2a KER1b	When one documented complaint is received	75 dB(A)

¹⁻hr TSP monitoring should be required in case of complaints.

Room 723 & 725, 7/F, Block B,

Profit Industrial Building, 1-15 Kwai Fung Crescent, Kwai Fong, Fax Hong Kong..

: (852)-24508238 : (852)-24508032 Email : mcl@fugro.com



Appendix D

Calibration Certificates of Monitoring Equipment



TISCH ENVIRONMENTAL, INC. 145 SOUTH MIAMI AVE VILLAGE OF CLEVES, OH 45002 513.467.9000 877.263.7610 TOLL FREE 513.467.9009 FAX

ORIFICE TRANSFER STANDARD CERTIFICATION WORKSHEET TE-5025A

Date - Jan 18, 2017 Rootsmeter S/N 0438320 Ta (K) - Operator Tisch Orifice I.D 2154 Pa (mm) - 755							
=======			=======:	========	METER	ORFICE	
PLATE	VOLUME	VOLUME	DIFF	DIFF	DIFF	DIFF	
OR Run #	START (m3)	STOP (m3)	VOLUME (m3)	TIME (min)	Hg (mm)	H2O (in.)	
1	NA	NA	1.00	1.4530	3.2	2.00	
2	NA	NA	1.00	1.0420	6.4	4.00	
3	NA	NA	1.00	0.9290	7.9	5.00	
4	NA	NA	1.00	0.8840	8.8	5.50	
5	NA	NA	1.00	0.7300	12.8	8.00	

DATA TABULATION

Vstd	(x axis) Qstd	(y axis)		Va	(x axis) Qa	(y axis)
1.0035 0.9993 0.9972 0.9960 0.9907	0.6906 0.9590 1.0734 1.1268 1.3571	1.4197 2.0078 2.2448 2.3543 2.8394		0.9957 0.9915 0.9894 0.9883 0.9830	0.6853 0.9516 1.0651 1.1180 1.3466	0.8821 1.2475 1.3948 1.4628 1.7642
Qstd slo intercep coeffici	t (b) =	2.12779 -0.04273 0.99982	n e n	Qa slope intercept coefficie	= (b) $=$	1.33238 -0.02655 0.99982
y axis =	SQRT [H20(I	Pa/760)(298/T	a)]	y axis =	SQRT [H20 (Ta/Pa)]

CALCULATIONS

Vstd = Diff. Vol[(Pa-Diff. Hg)/760](298/Ta)
Qstd = Vstd/Time

Va = Diff Vol [(Pa-Diff Hg)/Pa]

Qa = Va/Time

For subsequent flow rate calculations:

Qstd = $1/m\{[SQRT(H2O(Pa/760)(298/Ta))] - b\}$ Qa = $1/m\{[SQRT H2O(Ta/Pa)] - b\}$

Room 723 & 725, 7/F, Block B,

Profit Industrial Building, 1-15 Kwai Fung Crescent, Kwai Fong,

Hong Kong.

: (852)-24508238 Tel : (852)-24508032 Fax Email : mcl@fugro.com.hk



TSP SAMPLER CALIBRATION CALCULATION SPREADSHEET

Project: Environmantal Monitoring Works For Contract No. KLN/2015/07

Date of Calibration: 6-Jul-17

Location: KTD1a

Next Calibration Date: 5-Oct-17

Brand: Model: Tisch

4037

Technician: Jimmy Lui

TE-5170

S/N:

Sea Level Pressure (hPa):

1008.1

Corrected Pressure (mm Hg):

756

Temperature (°C):

27

Temperature (K):

300

CALIBRATION ORIFICE

CONDITIONS

Make:

Tisch

Qstd Slope:

2.12779

Model:

TE-5025A

Qstd Intercept:

-0.04273

Calibration Date:

18-Jan-17

Expiry Date:

18-Jan-18

S/N: 2154

CALIDDATIONS

1		CALIBRATIONS								
	Plate No.	H2O (L)	H2O (R)	H2O	Qstd	I	IC		LINEAR	
	riale No.	(in)	(in)	(in)	(m³/min)	(chart)	(corrected)	R	EGRESSION	
	18	5.90	-6.10	12.000	1.638	53.00	52.68	Slope =	32.0779	
	13	4.30	-4.90	9.200	1.437	47.00	46.72	Intercept =	-0.2063	
	10	3.50	-4.00	7.500	1.299	40.00	39.76	Corr. coeff.:	0.9957	
	7	2.10	-2.50	4.600	1.022	33.00	32.80			
	5	0.90	-1.90	2.800	0.802	26.00	25.84			

Calculations:

Qstd = 1/m[Sqrt(H2O(Pa/Pstd)(Tstd/Ta))-b]

IC = I[Sqrt(Pa/Pstd)(Tstd/Ta)]

Qstd = standard flow rate

IC = corrected chart response

I = actual chart response

m = calibrator Qstd slope

b = calibrator Qstd intercept Ta = actual temperature during calibration (deg K)

Pa = actual pressure during calibration (mm Hg)

Tstd = 298 deg K

Pstd = 760 mm Hg

For subsequent calculation of sampler flow:

1/m((I)[Sqrt(298/Tav)(Pav/760)]-b)

m = sampler slope

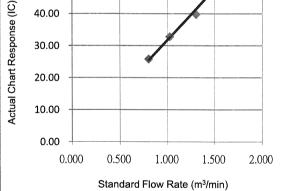
b = sampler intercept

= chart response

Tav = daily average temperature

Pav = daily average pressure

FLOW RATE CHART 60.00 50.00 40.00



CHOI KAM HO **Project Consultant** Report Date: 6th July, 2017

Room 723 & 725, 7/F, Block B, Profit Industrial Building,

1-15 Kwai Fung Crescent, Kwai Fong,

Hong Kong.

(852)-24508238 Tel (852)-24508032 : mcl@fugro.com.hk Email



TSP SAMPLER CALIBRATION CALCULATION SPREADSHEET

Project: Environmantal Monitoring Works For Contract No. KLN/2015/07

Location: KTD2a

Date of Calibration: 6-Jul-17

Next Calibration Date: 5-Oct-17

Brand:

Model:

Tisch TE-5170

3838

CONDITIONS

Sea Level Pressure (hPa):

1008.1

Corrected Pressure (mm Hg):

756

Technician: Jimmy Lui

Temperature (°C):

27

Temperature (K):

300

CALIBRATION ORIFICE

Make:

Tisch

S/N:

Qstd Slope:

2.12779

Model:

TE-5025A 18-Jan-17

Qstd Intercept:

-0.04273

Calibration Date:

2154

Expiry Date:

18-Jan-18

S/N:

CALIDDATIONS

	CALIBRATIONS										
H2O (R)	H2O	Qstd	ı	IC		LINEAR					
(in)	(in)	(m³/min)	(chart)	(corrected)	F	REGRESSION					
-5.80	10.900	1.562	60.00	59.64	Slope =	34.5666					
-4.50	8.500	1.382	54.00	53.68	Intercept =	6.1333					
-3.60	6.500	1.211	50.00	49.70	Corr. coeff.:	0.9959					
-2.70	4.400	1.000	40.00	39.76							
-1.60	2.400	0.744	32.00	31.81							

5 Calculations:

Plate No.

18

13

10

7

Qstd = 1/m[Sqrt(H2O(Pa/Pstd)(Tstd/Ta))-b]

H2O (L)

(in)

5.10

4.00

2.90

1.70 0.80

IC = I[Sgrt(Pa/Pstd)(Tstd/Ta)]

Qstd = standard flow rate

IC = corrected chart response

I = actual chart response

m = calibrator Qstd slope

b = calibrator Qstd intercept

Ta = actual temperature during calibration (deg K)

Pa = actual pressure during calibration (mm Hg)

Tstd = 298 deg K

Pstd = 760 mm Hg

For subsequent calculation of sampler flow:

1/m((I)[Sqrt(298/Tav)(Pav/760)]-b)

m = sampler slope

b = sampler intercept

I = chart response

Tav = daily average temperature

Pav = daily average pressure

FLOW RATE CHART 70.00 60.00 50.00 Actual Chart Response (IC) 40.00 30.00 20.00 10.00 0.00 0.000 0.500 1.000 1.500 2.000 Standard Flow Rate (m3/min)

CHOI KAM HO Project Consultant Report Date: 6th July, 2017

Room 723 & 725, 7/F, Block B, Profit Industrial Building,

1-15 Kwai Fung Crescent, Kwai Fong,

Hong Kong.

Tel : (852)-24508238 (852)-24508032 Email : mcl@fugro.com.hk



TSP SAMPLER CALIBRATION CALCULATION SPREADSHEET

Project: Environmantal Monitoring Works For Contract No. KLN/2015/07

Date of Calibration: 6-Jul-17

Location: KER1b

Next Calibration Date: 5-Oct-17

Brand:

Tisch

Model:

TE-5170

3482

Technician: Jimmy Lui

CONDITIONS

Sea Level Pressure (hPa):

1008.1

Corrected Pressure (mm Hg):

756

Temperature (°C):

27

Temperature (K):

300

CALIBRATION ORIFICE

Make:

Tisch

S/N:

Qstd Slope:

2.12779

Model:

-1.70

TE-5025A

Qstd Intercept:

-0.04273

Calibration Date:

18-Jan-17

Expiry Date:

33.80

S/N: 2154

2.700

18-Jan-18

	CALIBRATIONS								
Plate No.	H2O (L)	H2O (R)	H2O	Qstd	I	IC		LINEAR	
Plate No.	(in)	(in)	(in)	(m³/min)	(chart)	(corrected)	F	REGRESSION	
18	5.40	-6.50	11.900	1.632	56.00	55.67	Slope =	25.9776	
13	4.40	-5.00	9.400	1.452	51.00	50.70	Intercept =	12.6314	
10	3.30	-4.10	7.400	1.291	45.00	44.73	Corr. coeff.:	0.9951	
7	1.80	-2.40	4 200	0 977	38.00	37 77			

34.00

0.788

Calculations:

Qstd = 1/m[Sqrt(H2O(Pa/Pstd)(Tstd/Ta))-b]

1.00

IC = I[Sqrt(Pa/Pstd)(Tstd/Ta)]

Qstd = standard flow rate

IC = corrected chart response

I = actual chart response

m = calibrator Qstd slope b = calibrator Qstd intercept

Ta = actual temperature during calibration (deg K)

Pa = actual pressure during calibration (mm Hg)

Tstd = 298 deg K

Pstd = 760 mm Hg

For subsequent calculation of sampler flow:

1/m((I)[Sqrt(298/Tav)(Pav/760)]-b)

m = sampler slope

b = sampler intercept

I = chart response

Tav = daily average temperature

Pav = daily average pressure

FLOW RATE CHART 60.00 50.00 Actual Chart Response (IC) 40.00 30.00 20.00 10.00 0.00 0.000 0.500 1.000 1.500 2.000 Standard Flow Rate (m3/min)

CHOI KAM HO Project Consultant Report Date: 6th July, 2017

Fugro Development Centre, 5 Lok Yi Street, Tai Lam, Tuen Mun, N.T., Hong Kong.

: +852 2450 8233 +852 2450 6138 Fax E-mail: matlab@fugro.com Website: www.fugro.com



Report no.: 172379CA171223

Page 1 of 1

CALIBRATION CERTIFICATE OF SOUND LEVEL METER

Client Supplied Information

Client: MateriaLab Consultants Ltd.

Address: Room 723 & 725, 7F., Block B Profit Industrial Building, 1-15 Kwai Fung Crescent, Kwai Chung, N.T.

Project: Calibration Services Details of Unit Under Test, UUT

Description

Sound Level Meter

Manufacturer

Casella

Serial No.

3756072(meter), 01456 (microphone), 003527(Preamplifier))

Next Calibration Date :

05-Jun-2018

Specification Limit

EN 61672: 2003 Type 2

Laboratory Information

Description

B & K Acoustic Multifunction Calibrator 4226 (Traditional free field setting)

Equipment ID.

R-108-1

Date of Calibration:

06-Jun-2017

Ambient Temperature: 22 °C

Calibration Location:

Calibration Laboratory of MateriaLab

Method Used

: By direct comparison

Calibration Results:

Parameters		Mean Value (dB)	Specific	ation	Limit(dB)
	4000Hz	3.7	4.6	to	-2.6
	2000Hz	1.8	3.8	to	-1.4
A-weighing	1000Hz	-1.0	1.4	to	-1.4
frequency	500Hz	-7.7	-1.3	to	-5.1
	250Hz	-18.1	-6.7	to	-10.5
response	125Hz	-31.0	-14.1	to	-18.1
	63Hz	-46.4	-23.7	to	-28.7
	31.5Hz	-58.2	-35.9	to	-42.9
Differential level	94dE-104dB	0.1		± 0.8	}
linearity	104dB-114dB	0.2		± 0.8	3

Remarks:

- 1. The equipment used in this calibration is traceable to recognized National Standards.
- 2. The mean value is the average of four measurements.
- 3. For calibration: Reference SPL are 94, 104 & 114dB, range setting is 20-140dB & time weighing is fast
- 4. The equipment does not comply with EN 61672: 2003 Type 2 sound level meter for the above measurement.

CA-R-297 (22/07/2009)

Certified by:

** End of Report *

Fugro Development Centre, 5 Lok Yi Street, Tai Lam, Tuen Mun, N.T., Hong Kong.

: +852 2450 6138 Fax E-mail: matlab@fugro.com Website: www.fugro.com



Report no.: 161966CA170482

Page 1 of 1

CALIBRATION CERTIFICATE OF SOUND LEVEL METER

Client Supplied Information

Client: MateriaLab Consultants Ltd.

Address: Room 723 & 725, 7/F., Block B Profit Industrial Building, 1-15 Kwai Fung Crescent, Kwai Chung, N.T.

Project: Calibration Services Details of Unit Under Test, UUT

Description

Sound Level Meter

Manufacturer

Casella

Model No.

Casella (Model no. CEL-63X(meter), CEL-251(microphone), CEL-495(Preamplifier))

Serial No.

3756127 (meter), 00937 (microphone), 002712 (Preamplifier))

Next Calibration Date

28-Feb-2018

Specification Limit

EN 61672: 2003 Type 1

Laboratory Information

Description

B & K Acoustic Multifunction Calibrator 4226 (Traditional free field setting)

Equipment ID.

R-108-1

Date of Calibration:

01-Mar-2017

Ambient Temperature: 22

°C

Calibration Location:

Calibration Laboratory of MateriaLab

By direct comparison

Calibration Results:

Parameters		Mean Value (dB)	Specific	cation	Limit(dB)
	4000Hz	-0.2	2.6	to	-0.6
	2000Hz	0.8	2.8	to	-0.4
	1000Hz	0.1	1.1	to	-1.1
A-weighing frequency	500Hz	-3.0	-1.8	to	-4.6
response	250Hz	-8.4	-7.2	to	-10.0
	125Hz	-15.8	-14.6	to	-17.6
	63Hz	-25.9	-24.7	to	-27.7
	31.5Hz	-38.3	-37.4	to	-41.4
Differential level	94dB-104dB	0.0		± 0.6	;
linearity	104dB-114dB	0.0		± 0.6	;

Remarks:

- 1. The equipment used in this calibration is traceable to recognized National Standards.
- 2. The mean value is the average of four measurements.
- 3. For calibration: Reference SPL are 94, 104 & 114dB, range setting is 20-140dB & time weighing is fast
- 4. The equipment does comply with EN 61672: 2003 Type 1 sound level meter for the above measurement.

Certified by:

CA-R-297 (22/07/2009)

Chan Chun Wai (Manager)

** End of Report *

Fugro Development Centre, 5 Lok Yi Street, Tai Lam, Tuen Mun, N.T., Hong Kong

+852 2450 8233 Fax : +852 2450 6138 E-mail: matlab@fugro.com Website: www.fugro.com



Report no.: 161966CA170279

Page 1 of 1

CALIBRATION CERTIFICATE OF SOUND LEVEL METER

Client Supplied Information

Client: MateriaLab Consultants Ltd.

Address: Room 723 & 725, 7/F., Block B Profit Industrial Building, 1-15 Kwai Fung Crescent, Kwai Chung, N.T.

Project: Calibration Services Details of Unit Under Test, UUT

Description

Sound Level Meter (N-29)

Manufacturer

Casella

Model No.

Casella (Model no. CEL-63X(meter), CEL-251(microphone), CEL-495(Preamplifier))

Serial No.

3756036 (meter), 01308 (microphone), 003048(Preamplifier))

Next Calibration Date

06-Feb-2018

Specification Limit

EN 61672: 2003 Type 1

Laboratory Information

Description

B & K Acoustic Multifunction Calibrator 4226 (Traditional free field setting)

Equipment ID.

R-108-1

Date of Calibration:

07-Feb-2017

Ambient Temperature: 22 °C

Calibration Location:

Calibration Laboratory of MateriaLab

Method Used

By direct comparison

Calibration Results:

Parame	ters	Mean Value (dB)	Specific	ation	Limit(dB)
	4000Hz	1.5	2.6	to	-0.6
	2000Hz	0.9	2.8	to	-0.4
	1000Hz	-0.5	1.1	to	-1.1
A-weighing frequency	500Hz	-3.9	-1.8	to	-4.6
response	250Hz	-9.3	-7.2	to	-10.0
	125Hz	-16.7	-14.6	to	-17.6
	63Hz	-26.8	-24.7	to	-27.7
	31.5Hz	-39.3	-37.4	to	-41.4
Differential level	94dB-104dB	0.0		± 0.6	;
linearity	104dB-114dB	0.0		± 0.6	;

Remarks:

- 1. The equipment used in this calibration is traceable to recognized National Standards.
- 2. The mean value is the average of four measurements.
- 3. For calibration: Reference SPL are 94, 104 & 114dB, range setting is 20-140dB & time weighing is fast
- 4. The equipment does comply with EN 61672: 2003 Type 1 sound level meter for the above measurement.

Checked by: CA-R-297 (22/07/2009)

Chan Chun Wai (Manager)

** End of Report **

Fugro Development Centre, 5 Lok Yi Street, Tai Lam, Tuen Mun. N.T.. Hong Kong.

: +852 2450 8233 Fax : +852 2450 6138 E-mail: matlab@fugro.com Website: www.fugro.com



Report no.: 172379CA171674(1)

Page 1 of 1

CALIBRATION CERTIFICATE OF SOUND CALIBRATOR

Client Supplied Information

Client: MateriaLab Consultants Ltd.

Address: Room 723 & 725, 7F., Block B Profit Industrial Building, 1-15 Kwai Fung Crescent, Kwai Chung, N.T.

Project: Calibration Services

Details of Unit Under Test, UUT

Description

Sound Calibrator

Manufacturer

Caselia (Model no. CEL-120/1)

Serial No.

0255083

Next Calibration Date

30-Jul-2018

Specification Limit

±0.5dB

Laboratory Information

Description

Reference Sound Level Meter

Equipment ID. :

R-119-1

Date of Calibration:

31-Jul-2017

Ambient Temperature: 21 °C

Calibration Location:

Calibration Laboratory of MateriaLab

Method Used

By direct comparison

Calibration Results:

Parameters (Setting of UUT)	Mean Value (error of measurement)	Specification Limit (dB)	
94dB	0.1 dB	.0.5.15	
114dB	0.1 dB	±0.5dB	

Remarks:

- 1. The equipment used in this calibration is traceable to recognized National Standards.
- 2. The mean value is the average of four measurements.
- 3. The equipment does comply with the specification limit.

Date: 4-8-2017

CA-R-297 (22/07/2009)

Kwok Chi Wa (Assistant Manager)

** End of Report **

Fugro Development Centre, 5 Lok Yi Street, Tai Lam, Tuen Mun, N.T., Hong Kong.

Fax : +852 2450 6138 E-mail: matlab@fugro.com

Website: www.fugro.com



Report No.: 161966CA171055

Page 1 of 1

CALIBRATION CERTIFICATE OF ANEMOMETER

Client Supplied Information

Client: MateriaLab Consultants Ltd.

Project: Calibration Services

Details of Unit Under Test, UUT

Description

Anemometer

Manufacturer:

Benetech

Model No.

GM816

Serial No.

13372555

Equipment ID.:

N/A

Next Calibration Date:

09-May-2018

Laboratory Information

Details of Reference Equipment -

Description

Reference Anemometer

Equipment ID.:

R-101-4

Date of Calibration

10-May-2017

Ambient Temperature

22 °C

Calibration Location

Calibration Laboratory of MateriaLab

Method Used : By direct Comparison

Calibration Results:

Reference Reading	UUT Reading	Error
(m/s)	(m/s)	(m/s)
2.00	2.0	0.0
3.98	3.9	-0.1
5.98	5.4	-0.6
8.01	7.0	-1.0
10.01	8.8	-1.2

Remark:

1. The equipment being used in this calibration is traceable to recognized National Standards.

Date: 12-5-2017 Certified by:

Chan Chun Wai (Manager)

** End of Report **

Room 723 & 725, 7/F, Block B,

Profit Industrial Building, 1-15 Kwai Fung Crescent, Kwai Fong, : (852)-24508238 : (852)-24508032 Fax Hong Kong.. Email : mcl@fugro.com

MateriaLab

Appendix E

Environmental Monitoring Schedule

Room 723 & 725, 7/F, Block B, Profit Industrial Building,

1-15 Kwai Fung Crescent, Kwai Fong, Fax Hong Kong. Email

Tel : (852)-24508238 Fax : (852)-24508032 Email : mcl@fugro.com



Project: KL/2014/03 - Kai Tak Development – Stage 3 Infrastructure Works for Developments at the Southern Part of the Former Runway

Impact Monitoring Schedule (September 2017)

Sun	Mon	Tue	Wed	Thur	Fri	Sat
					1	2
3	4	5 TSP Monitoring Noise Monitoring	6	7	8	9
10	11 TSP Monitoring Noise Monitoring	12	13	14	15	16 TSP Monitoring Noise Monitoring
17	18	19	20	21	22 TSP Monitoring Noise Monitoring	23
24	25	26	27	28 TSP Monitoring Noise Monitoring	29	30

- 1. Monitoring Locations KTD1a: Centre of Excellence in Paediatric (Children's Hospital), KTD2a: G/IC Zone next to Kwun Tong Bypass (Future at Site 3C1), KER1b: Site Boundary at Cheung Yip Street
- 2. TSP Monitoring: 24-hours TSP Monitoring per 6 days, and 3 x 1-hour TSP Monitoring per 6 days (as required in case of complaints)
- 3. Noise Monitoring: Leq (30 min) between 0700 and 1900 hours.

Room 723 & 725, 7/F, Block B,

Profit Industrial Building,

: (852)-24508238 1-15 Kwai Fung Crescent, Kwai Fong, : (852)-24508032 Fax Hong Kong. Email : mcl@fugro.com



KL/2014/03 - Kai Tak Development - Stage 3 Infrastructure Works for Developments at the **Project: Southern Part of the Former Runway**

Impact Monitoring Schedule (October 2017)

Sun	Mon	Tue	Wed	Thur	Fri	Sat
1	2	3	4 TSP Monitoring Noise Monitoring	5	6	7
8	9	10 TSP Monitoring Noise Monitoring	11	12	13	14
15	16 TSP Monitoring Noise Monitoring	17	18	19	20	21 TSP Monitoring Noise Monitoring
22	23	24	25	26	27 TSP Monitoring Noise Monitoring	28
29	30	31				

- 1. Actual monitoring may be subjected to change due to any safety concern or adverse weather condition
- 2. Monitoring Locations KTD1a: Centre of Excellence in Paediatric (Children's Hospital), KTD2a: G/IC Zone next to Kwun Tong Bypass (Future at Site 3C1), KER1b: Site Boundary at Cheung Yip Street
- 3. TSP Monitoring: 24-hours TSP Monitoring per 6 days, and 3 x 1-hour TSP Monitoring per 6 days (as required in case of complaints)
- 4. Noise Monitoring: Leg (30 min) between 0700 and 1900 hours.

Room 723 & 725, 7/F, Block B,

Profit Industrial Building,

: (852)-24508238 1-15 Kwai Fung Crescent, Kwai Fong, : (852)-24508032 Fax Hong Kong. Email: mcl@fugro.com



KL/2014/03 - Kai Tak Development - Stage 3 Infrastructure Works for Developments at the **Project: Southern Part of the Former Runway**

Impact Monitoring Schedule (November 2017)

Sun	Mon	Tue	Wed	Thur	Fri	Sat
			1	2 TSP Monitoring Noise Monitoring	3	4
5	6	7	8 TSP Monitoring Noise Monitoring	9	10	11
12	13	14 TSP Monitoring Noise Monitoring	15	16	17	18
19	20 TSP Monitoring Noise Monitoring	21	22	23	24	25 TSP Monitoring Noise Monitoring
26	27	28	29	30		

- 1. Actual monitoring may be subjected to change due to any safety concern or adverse weather condition
- 2. Monitoring Locations KTD1a: Centre of Excellence in Paediatric (Children's Hospital), KTD2a: G/IC Zone next to Kwun Tong Bypass (Future at Site 3C1). KER1b: Site Boundary at Cheung Yip Street
- 3. TSP Monitoring: 24-hours TSP Monitoring per 6 days, and 3 x 1-hour TSP Monitoring per 6 days (as required in case of complaints)
- 4. Noise Monitoring: Leg (30 min) between 0700 and 1900 hours.

Room 723 & 725. 7/F. Block B. Profit Industrial Building,

: (852)-24508238 Tel 1-15 Kwai Fung Crescent, Kwai Fong, Fax : (852)-24508032 Email: mcl@fugro.com Hong Kong.

MateriaLah

Project: KL/2014/03 - Kai Tak Development - Stage 3 Infrastructure Works for Developments at the **Southern Part of the Former Runway**

Impact Monitoring Schedule (December 2017)

Sun	Mon	Tue	Wed	Thur	Fri	Sat
					1 TSP Monitoring Noise Monitoring	2
3	4	5	6	7 TSP Monitoring Noise Monitoring	8	9
10	11	12	13 TSP Monitoring Noise Monitoring	14	15	16
17	18	19 TSP Monitoring Noise Monitoring	20	21	22	23 TSP Monitoring Noise Monitoring
24	25	26	27	28	29 TSP Monitoring Noise Monitoring	30
31						

- 1. Actual monitoring may be subjected to change due to any safety concern or adverse weather condition
- 2. Monitoring Locations KTD1a: Centre of Excellence in Paediatric (Children's Hospital), KTD2a: G/IC Zone next to Kwun Tong Bypass (Future at Site 3C1), KER1b: Site Boundary at Cheung Yip Street
- 3. TSP Monitoring: 24-hours TSP Monitoring per 6 days, and 3 x 1-hour TSP Monitoring per 6 days (as required in case of complaints)
- 4. Noise Monitoring: Leg (30 min) between 0700 and 1900 hours.

Room 723 & 725, 7/F, Block B,

Profit Industrial Building, 1-15 Kwai Fung Crescent, Kwai Fong, : (852)-24508238 : (852)-24508032 Fax

Hong Kong.. Email : mcl@fugro.com



Appendix F

Air Quality Monitoring Data

24-hour TSP Monitoring Result for Kai Tak Development - Stage 3 Infrastructure Works for Developments at the Southern Part of the Former Runway

KTD1a - Centre of Excellence in Paediatrics (Children's Hospital)

Start Date	Weather	Air Temperature	Atmospheric Pressure, Pa	Filter We	eight (g)	Particulate weight (g)		/mº/r		Average flow	Total volume	Conc.	Action Level	Limit Level
	Condition	(K)	(mmHg)	Initial	Final	weight (g)	Time(III3)	Initial	Final	(m³/min.)	(m ³⁾	(ug/m³)	(ug/m^3)	(ug/m ³)
5-Sep-17	Sunny	301.3	756.4	2.5966	2.8140	0.2174	24	1.49	1.51	1.50	2159.8	101		
11-Sep-17	Sunny	305.4	757.3	2.5382	2.7587	0.2205	24	1.42	1.44	1.43	2060.3	107		
16-Sep-17	Fine	302.9	757.5	2.5583	2.9427	0.3844	24	1.68	1.67	1.67	2412.0	159	177	260
22-Sep-17	Cloudy	302.1	757.5	2.5378	2.7902	0.2524	24	1.56	1.57	1.56	2251.7	112		
28-Sep-17	Sunny	303.3	757.0	2.6928	2.9704	0.2776	24	1.49	1.51	1.50	2156.4	129		
		•									Min	101		<u> </u>
											Max	159		

KTD2a - G/IC Zone next to Kwun Tong Bypass (Future Hospital at Site 3C1)

KIDZa - O/	102a - One Zone next to Rwan Tong Bypass (Lattire nospital at one 301)													
	Weather	Air	Atmospheric	Filter We	eiaht (a)	Particulate	Sampling	Flow	Rate	Average	Total	Conc.	Action	Limit
Start Date		Temperature	Pressure, Pa	i iitei vvi	eigiit (g)	weight (g)		(m ³ /ı	min.)	flow	volume		Level	Level
	Condition	(K)	(mmHg)	Initial	Final	weight (g)	Tillic(IIIS)	Initial	Final	(m³/min.)	(m ³⁾	(ug/m³)	(ug/m ³)	(ug/m ³)
5-Sep-17	Sunny	301.3	756.4	2.5896	2.6763	0.0867	24	1.55	1.57	1.56	2247.7	39		
11-Sep-17	Sunny	305.4	757.3	2.5472	2.6220	0.0748	24	1.47	1.49	1.48	2134.7	35		1
16-Sep-17	Fine	302.9	757.5	2.5528	2.8257	0.2729	24	1.55	1.57	1.56	2245.2	122	157	260
22-Sep-17	Cloudy	302.1	757.5	2.5622	2.6298	0.0676	24	1.55	1.57	1.56	2247.0	30		1
28-Sep-17	Sunny	303.3	757.0	2.6985	2.7489	0.0504	24	1.40	1.42	1.41	2033.6	25		1
		•									Min	25		
											Max	122		

KER1b - Site Boundary at Cheung Yip Street

	to Bounda	iy at Oncang ii	p 01.001											
	Weather	Air	Atmospheric	Filter We	oight (g)	Particulate	Compling	Flow	Rate	Average	Total	Conc.	Action	Limit
Start Date		Temperature	Pressure, Pa	FIILEI VV		weight (g)		(m ³ /r	min.)	flow	volume		Level	Level
	Condition	(K)	(mmHg)	Initial	Final	weight (g)	Time(IIIS)	Initial	Final	(m³/min.)	(m ³⁾	(ug/m³)	(ug/m ³)	(ug/m ³)
5-Sep-17	Sunny	301.3	756.4	2.5511	2.6510	0.0999	24	1.34	1.35	1.34	1933.6	52		ľ
11-Sep-17	Sunny	305.4	757.3	2.5475	2.6251	0.0776	24	1.27	1.29	1.28	1838.1	42		
16-Sep-17	Fine	302.9	757.5	2.5852	2.8077	0.2225	24	1.39	1.41	1.40	2019.9	110	172	260
22-Sep-17	Cloudy	302.1	757.5	2.5597	2.6626	0.1029	24	1.15	1.16	1.16	1667.0	62		
28-Sep-17	Sunny	303.3	757.0	2.7159	2.8706	0.1547	24	1.45	1.47	1.46	2107.3	73		

 Min
 42

 Max
 110

 Average
 68

Average

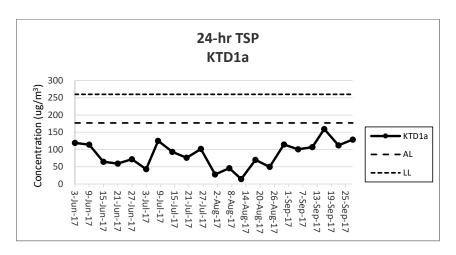
Average

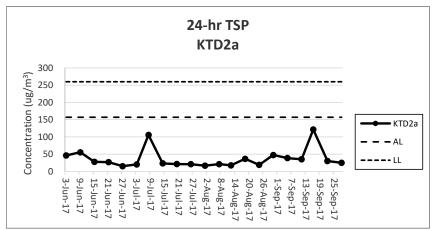
122

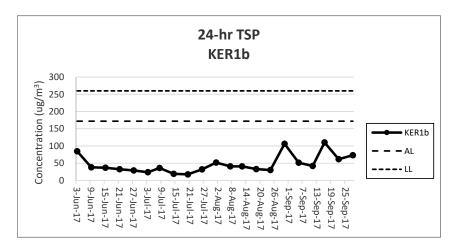
50

Note:

<u>Underline</u>: Exceedance of Action Level <u>Underline and Bold</u>: Exceedance of Limit Level







Note

- 1) The major activities being carried out on site during the reporting period can be referred to Section 1.3.2.
- 2) The weather conditions during the reporting period can be referred to Appendix K.
- 3) Any other factors which might affect the monitoing results can be referred to Section 2.6.4.
- 4) QA/QC results, calibration results and detection limits can be referred to Appendix D.

Room 723 & 725, 7/F, Block B,

Profit Industrial Building, 1-15 Kwai Fung Crescent, Kwai Fong, : (852)-24508238 : (852)-24508032 Fax Hong Kong.. Email : mcl@fugro.com



Appendix G

Noise Monitoring Data

Noise Impact Monitoring Result for Kai Tak Development - Stage 3 Infrastructure Works for **Developments at the Southern Part of the Former Runway**

KTD 1a: Centre of Excellence in Paediatrics (Children's Hospital)

		Leq 30min	L10	L90	Wind Speed	
Date	Start Time	dB(A)	dB(A)	dB(A)	(m/s)	Weather
5-Sep-17	10:06	72	74	66	0.8	Sunny
11-Sep-17	10:15	69	71	64	0.0	Sunny
16-Sep-17	10:15	71	74	65	0.0	Fine
22-Sep-17	10:18	69	72	64	0.4	Cloudy
28-Sep-17	9:15	62	65	58	0.0	Sunny
	Max	72				
	Min	62				
	Limit Level	75				

75

Date	Start Time	Leq 30min dB(A)	L10 dB(A)	L90 dB(A)	Wind Speed (m/s)	Weather
5-Sep-17	9:28	62	64	59	0.6	Sunny
11-Sep-17	10:55	60	63	57	0.3	Sunny
16-Sep-17	9:30	61	63	55	0.2	Fine
22-Sep-17	9:40	66	68	60	0.7	Cloudy
28-Sep-17	10:00	61	62	59	0.0	Sunny
	Max	66				
	Min	60				

KER 1b: Site Boundary at Cheung Yip Street

Limit Level

		Leq 30min	L10	L90	Wind Speed	
Date	Start Time	dB(A)	dB(A)	dB(A)	(m/s)	Weather
5-Sep-17	10:47	70	74	67	0.3	Sunny
11-Sep-17	9:15	67	69	64	0.0	Sunny
16-Sep-17	11:00	67	70	65	0.0	Fine
22-Sep-17	10:52	70	74	63	0.5	Cloudy
28-Sep-17	8:30	67	68	64	0.0	Sunny
	Max	70				

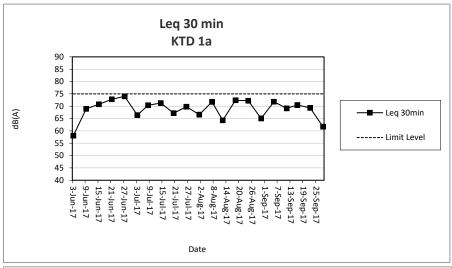
Min Limit Level 75

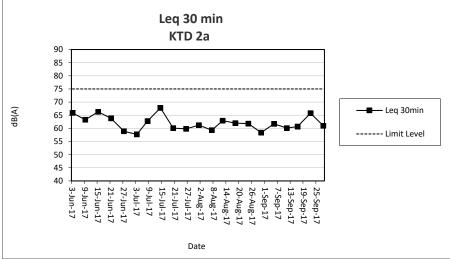
Note:

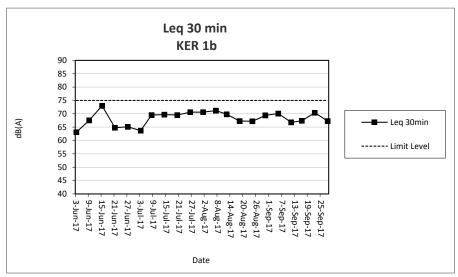
KTD1a: Façade Measurement

KTD2a & KER1b: Free-field measurement (+3dB(A) correction has been applied)

No raining or wind with speed over 5 m/s was observed during noise monitoring according to the onsite observation.







Note:

- 1) The major activities being carried out on site during the reporting period can be referred to Section 1.3.2.
- 2) The weather conditions during the reporting period can be referred to Appendix K.
- 3) Any other factors which might affect the monitoing results can be referred to Section 3.7.2.
- 4) QA/QC results, calibration results and detection limits can be referred to Appendix D.

Room 723 & 725, 7/F, Block B,

Profit Industrial Building, 1-15 Kwai Fung Crescent, Kwai Fong, : (852)-24508238 : (852)-24508032 Fax Hong Kong.. Email : mcl@fugro.com

MateriaLab

Appendix H

Events and Action Plan

Room 723 & 725, 7/F, Block B,

Fax

Profit Industrial Building, 1-15 Kwai Fung Crescent, Kwai Fong, : (852)-24508238 : (852)-24508032 Tel Hong Kong.. Email : mcl@fugro.com



Event and Action Plan for Construction Dust Monitoring

EVENT		ACT		
	ET	IEC	ER	Contractor
Action Level				
Exceedance for one sample.	I. Identify sources, investigate the causes of complaint and propose remedial measures. Inform IEC and ER. Repeat measurement to confirm finding;. Increase monitoring frequency	Check monitoring data submitted by the ET. Check the Contractor's working methods.	Notify the Contractor.	Rectify any unacceptable practices. Amend working methods agreed with the ER as appropriate.
Exceedance for two or more consecutive samples.	1.Identify sources. 2.Inform the IEC and ER. 3.Advise the ER on the effectiveness of the proposed remedial measures; 4.Repeat measurements to confirm findings. 5.Increase monitoring frequency to daily. 6.Discuss with the IEC, ER and Contractor on remedial action required. 7.If exceedance continues, arrange meeting with the IEC, Contractor and ER. 8.If exceedance stops, cease additional monitoring.	1. Check monitoring data submitted by the ET. 2. Check the Contractor's working methods. 3. Discuss with the ET, ER and Contractor on possible remedial measures if required. 4. Advise the ER on the effectiveness of proposed remedial measures if required.	Notify the Contractor. Ensure remedial measures properly implemented.	1. Submit proposals for remedial action to the ER within 3 working days of notification. 2. Implement the agreed proposals. 3. Amend proposal as appropriate
Limit Level	og.			
Exceedance for one sample.	1. Identify sources, investigate causes of exceedance and proposed remedial measures. 2. Inform the IEC, ER, and Contractor. 3. Repeat measurement to confirm finding. 4. Increase monitoring frequency to daily. 5. Assess effectiveness of the Contractor's remedial action and keep the IEC and ER informed of the results 1. Notify the IEC, ER and	1. Check monitoring data submitted by the ET. 2. Check the Contractor's working methods. 3. Discuss with the ET, ER and Contractor on possible remedial measures. 4. Advise the ER and ET on the effectiveness of the proposed remedial measures. 5. Supervise the implementation of remedial measures.	Confirm receipt of the notification of exceedance in writing. Notify the Contractor. Ensure remedial measures are properly implemented.	1. Take immediate action to avoid further exceedance. 2. Submit proposals for remedial action to the ER and copy to the ET and IEC within 3 working days of notification. 3. Implement the agreed proposals. 4. Amend proposal as appropriate.
Exceedance for two or more consecutive samples	Notify the IEC, ER and Contractor. Identify sources. Repeat measurements to confirm findings. Increase monitoring frequency to daily. Carry out analysis of the Contractor's working procedures with the ER to determine the possible mitigation to be implemented. Arrange meeting with the IEC and ER to	1. Discuss amongst the ER, ET and Contractor on the potential remedial action. 2. Review the Contractor's remedial action whenever necessary to assure their effectiveness and advise the ER and ET accordingly. 3. Supervise the implementation of remedial measures.	1. Confirm receipt of the notification of exceedance in writing. 2. Notify the Contractor. 3. In consultation with the IEC and ET, agree with the Contractor on the remedial measures to be implemented. 4. Ensure remedial measures are properly implemented. 5. If exceedance	 Take immediate action to avoid further exceedance. Submit proposals for remedial action to the ER and copy to the IEC and ET within 3 working days of notification. Implement the agreed proposals. Resubmit proposals if problems still not under control. Stop the relevant portion of works as

Room 723 & 725, 7/F, Block B, Profit Industrial Building, 1-15 Kwai Fung Crescent, Kwai Fong, Hong Kong..

: (852)-24508238 : (852)-24508032 Fax Email : mcl@fugro.com



EVENT	ACTION								
EVENI	ET	IEC	ER	Contractor					
	discuss the remedial action to be taken. 7. Assess the effectiveness of the Contractor's remedial action and keep the IEC, EPD and ER informed of the results. 8. If exceedance stops, cease additional monitoring		continues, consider what portion of works is responsible and instruct the Contractor to stop that portion of works until the exceedance is abated.	determined by the ER until the exceedance is abated.					

Room 723 & 725, 7/F, Block B,

Profit Industrial Building, 1-15 Kwai Fung Crescent, Kwai Fong, Fax

: (852)-24508238 : (852)-24508032 Hong Kong.. Email : mcl@fugro.com



Event and Action Plan for Noise Impact

Event and Action	ACTION								
EVENT	ET	IEC	ER	Contractor					
Action Level	1.Notify the IEC, ER and Contractor. 2.Carry out investigation. 3.Report the results of investigation to the IEC and Contractor. 4.Discuss jointly with the ER and Contractor and formulate remedial measures. 5.Increase the monitoring frequency to check the mitigation effectiveness	Review the monitoring data submitted by the ET. Review the construction methods and proposed redial measures by the Contractor, and advise the ET and ER if the proposed remedial measures would be sufficient	Notify the Contractor. Require the Contractor to propose remedial measures for implementation if required.	Submit noise mitigation proposals to the ER and copy to the IEC and ET. Implement noise mitigation proposals.					
Limit Level	1.Notify the IEC, ER and Contractor. 2.Identify sources. 3.Repeat measurements to confirm findings. 4.Carry out analysis of the Contractor's working procedures with the ER and Contractor to determine possible mitigations to be implemented. 5.Record the causes and action taken for the exceedances. 6.Increase the monitoring frequency. 7.Assess the effectiveness of the Contractor's remedial action with the ER and keep the IEC informed of the results. 8.If exceedance stops, cease additional monitoring	1. Discuss amongst the ER, ET and Contractor on the potential remedial action. 2. Review the Contractor's remedial action whenever necessary to assure their effectiveness and advise the ER accordingly. 3. Supervise the implementation of remedial measures.	1.Confirm receipt of notification of exceedance in writing. 2.Notify the Contractor. 3.Require the Contractor to propose remedial measures for the analysed noise problems. 4.Ensure remedial measures are properly implemented. 5.If exceedance continues, consider what portion of work is responsible and instruct the Contractor to stop that portion of works until the exceedance is abated.	1.Take immediate action to avoid further exceedance. 2.Submit proposals for remedial action to the ER and copy to the ET and IEC within 3 working days of notification. 3.Implement the agreed proposals. 4.Resubmit proposals if problems still not under control. 5.Stop the relevant portion of works as determined by the ER until the exceedance is abated.					

Room 723 & 725, 7/F, Block B,

Profit Industrial Building, 1-15 Kwai Fung Crescent, Kwai Fong, : (852)-24508238 : (852)-24508032 Tel Fax Hong Kong.. Email: mcl@fugro.com



Event and Action Plan for Landscape and Visual Impact

EVENT	ACTION								
EVENT	ET	IEC	ER	Contractor					
Non-conformity on one occasion	1. Identify Source 2. Inform the IEC and the ER 3. Discuss remedial actions with the IEC, the ER and the Contractor 4. Monitor remedial actions until rectification has been completed	1. Check report 2. Check the Contractor's working method 3. Discuss with the ET and the Contractor on possible remedial measures 4. Advise the ER on effectiveness of proposed remedial measures. 5. Check implementation of remedial measures.	Notify Contractor Ensure remedial measures are properly implemented	1. Amend working methods 2. Rectify damage and undertake any necessary replacement					
Repeated Non-conformity	1. Identify Source 2. Inform the IEC and the ER 3. Increase monitoring frequency 4. Discuss remedial actions with the IEC, the ER and the Contractor 5. Monitor remedial actions until rectification has been completed 6. If exceedance stops, cease additional monitoring	1. Check monitoring report 2. Check the Contractor's working method 3. Discuss with the ET and the Contractor on possible remedial measures 4. Advise the ER on effectiveness of proposed remedial measures 5. Supervise implementation of remedial measures.	Notify the Contractor Ensure remedial measures are properly implemented	1. Amend working methods 2. Rectify damage and undertake any necessary replacement					

Room 723 & 725, 7/F, Block B,

Profit Industrial Building, 1-15 Kwai Fung Crescent, Kwai Fong, : (852)-24508238 : (852)-24508032 Fax Hong Kong.. Email : mcl@fugro.com



Appendix I

Waste Flow Table

Room 723 & 725, 7/F, Block B, Profit Industrial Building,

1-15 Kwai Fung Crescent, Kwai Fong, Hong Kong.. Tel : (852)-24508238 Fax : (852)-24508032 Email : mcl@fugro.com



Waste Flow Table for Year 2016											
		Actual Quant	tities of Inert C&I	O Materials Gene	erated Monthly	Actual Quantities of Non-inert C&D Wastes Generated Monthly					
Monthly Ending	Total Quantity Generated (Inert C&D)	Hard Rock and Large Broken Concrete	Reused in the Contract	Reused in other Projects	Disposed as Public Fill	Imported Fill	Metals	Paper/ cardboard packaging	Plastics (see Note 2)	Chemical Waste	Others, e.g. general refuse
	(in '000m ³)	(in '000m³)	(in '000m³)	(in '000m ³)	(in '000m ³)	(in '000m ³)	(in '000 kg)	(in '000kg)	(in '000kg)	(in '000kg)	(in '000m ³)
2016 Jan	0.159	0.101	0.058	Nil	Nil	Nil	Nil	0.023	0.00002	0.0158	0.0335
2016 Feb	0.291	0.050	0.241	Nil	Nil	Nil	1.34	0.023	0.00002	0.0158	0.0335
2016 Mar	2.7389	0.0407	0.0662	Nil	2.632	Nil	5.92	0.023	0.00002	0.0158	0.0571
2016 Apr	4.1718	0.0578	0.462	Nil	3.652	Nil	12.5	0.023	0.00002	0.0158	0.0426
2016 May	3.592	Nil	0.299	Nil	3.293	Nil	5.23	0.023	0.00002	0.0158	0.0621
2016 June	4.6035	Nil	0.8555	Nil	3.748	Nil	Nil	0.023	0.00002	0.0158	0.0619
2016 July	6.155	0.153	0.015	Nil	5.987	Nil	7.84	0.023	0.00002	0.0158	0.0433
2016 Aug	5.1155	Nil	Nil	Nil	5.1155	Nil	19.93	0.023	Nil	Nil	0.0147
2016 Sept	7.2267	Nil	Nil	Nil	7.2267	Nil	33.65	0.023	Nil	Nil	0.0103
2016 Oct	4.6448	Nil	Nil	Nil	4.6448	Nil	13.30	0.023	Nil	Nil	0.0385
2016 Nov	6.1626	Nil	Nil	Nil	6.1626	Nil	27.06	0.023	Nil	Nil	0.0192
2016 Dec	6.3522	Nil	Nil	Nil	6.3522	Nil	13.30	0.023	Nil	Nil	0.0121
Total	51.213	0.4025	1.9967	Nil	48.8138	Nil	140.07	0.276	0.00014	0.1106	0.4288

Note:

¹⁾ The waste flow table shall also include C&D materials that are specified in the Contract to be imported for use at the Site.

²⁾ Plastics refer to plastic bottles/containers, plastic sheets/foam from packaging materials.

Room 723 & 725, 7/F, Block B, Profit Industrial Building,

1-15 Kwai Fung Crescent, Kwai Fong, Hong Kong.. Tel : (852)-24508238 Fax : (852)-24508032 Email : mcl@fugro.com



Waste Flow	Table for Ye	ear 2017									
	Actual Quantities of Inert C&D Materials Generated Monthly							Actual Quantities of Non-inert C&D Wastes Generated Monthly			
Monthly Ending	Total Quantity Generated (Inert C&D)	Hard Rock and Large Broken Concrete	Reused in the Contract	Reused in other Projects	Disposed as Public Fill	Imported Fill	Metals	Paper/ cardboard packaging	Plastics (see Note 2)	Chemical Waste	Others, e.g. general refuse
	(in '000m ³)	(in '000m ³)	(in '000m³)	(in '000m ³)	(in '000m ³)	(in '000m ³)	(in '000 kg)	(in '000kg)	(in '000kg)	(in '000kg)	(in '000m ³)
2017 Jan	4.2300	Nil	Nil	Nil	4.2300	Nil	0.015	0.023	Nil	Nil	0.0109
2017 Feb	3.2128	Nil	Nil	Nil	3.2128	Nil	0.015	0.023	Nil	Nil	0.0096
2017 Mar	9.4759	Nil	Nil	Nil	9.4759	Nil	0.034	0.023	Nil	Nil	0.0162
2017 Apr	4.8827	Nil	Nil	Nil	4.8827	Nil	0.016	0.023	Nil	Nil	0.0062
2017 May	3.0366	Nil	Nil	Nil	3.0366	Nil	0.022	0.023	Nil	Nil	0.0282
2017 Jun	2.5656	Nil	Nil	Nil	2.5656	Nil	41.25	Nil	Nil	Nil	0.0357
2017 Jul	5.5267	Nil	0.7851	Nil	4.7416	Nil	4.01	0.4515	Nil	0.25	0.0364
2017 Aug	11.4734	Nil	0.0276	Nil	11.4458	Nil	7.4	Nil	Nil	Nil	0.0196
2017 Sep	23.9373	Nil	2.6167	Nil	21.3206	Nil	3.52	Nil	Nil	Nil	0.0333
Total	68.3410	Nil	3.4294	Nil	64.9116	Nil	56.282	0.5665	Nil	0.25	0.1961

Note:

¹⁾ The waste flow table shall also include C&D materials that are specified in the Contract to be imported for use at the Site.

²⁾ Plastics refer to plastic bottles/containers, plastic sheets/foam from packaging materials.

Room 723 & 725, 7/F, Block B,

Profit Industrial Building, 1-15 Kwai Fung Crescent, Kwai Fong, : (852)-24508238 : (852)-24508032 Fax Hong Kong.. Email : mcl@fugro.com



Appendix J

Environmental Mitigation Implementation Schedule (EMIS)

Room 723 & 725, 7/F, Block B, Profit Industrial Building,

1-15 Kwai Fung Crescent, Kwai Fong, Hong Kong.. Tel : (852)-24508238 Fax : (852)-24508032 Email : mcl@fugro.com



EIA Ref	EM&A Ref	Environmental Protection Measures / Mitigation Measures	Who to implement the measure	Location / Timing	Construction Phase Implementation Status
Air Quality Measur	es				
New Distributor Ro	oads Serving the Pla	anned KTD			
AEIAR-130/2009 \$3.2	AEIAR 130/2009 EM&A Manual S2.2	8 times daily watering of the work site with active dust emitting activities.	Contractor	All relevant worksites	Implemented
Decommissioning	of the Radar Station	n of the former Kai Tak Airport			
AEIAR-130/2009 S5.2.19	AEIAR 130/2009 EM&A Manual S4.2.4	The excavation area should be limited to as small in size as possible and backfilled with clean and/or treated soil shortly after excavation work. The exposed excavated area should be covered by the tarpaulin during night time. The top layer soils should be sprayed with fine misting of water immediately before the excavation.	Contractor	All relevant worksites	Not Applicable
Trunk Road T2					1
AEIAR-174/2013 S4.9.2.1	AEIAR-174/2013 EM&A Manual S2.3.1.1	Watering of the construction areas 12 times per day to reduce dust emissions by 91.7%, with reference to the "Control of Open Fugitive Dust Sources" (USEPA AP-42). The amount of water to be applied would be 0.91L/m2 for the respective watering frequency.	Contractor	All relevant worksites	Implemented
		Dust enclosures with watering would be provided along the loading ramps and conveyor belts for unloading the C&D materials to the barge for dust suppression.	Contractor	All relevant worksites	Not Applicable
		8 km per hour is the recommended limit of the speed for vehicles on unpaved site roads.	Contractor	All relevant worksites	Implemented
		Good Site Practices			
AEIAR-130/2009	AEIAR 130/2009	Stockpiling site(s) should be lined with impermeable sheeting and bunded. Stockpiles should	Contractor	All relevant	Partially

Room 723 & 725, 7/F, Block B, Profit Industrial Building,

1-15 Kwai Fung Crescent, Kwai Fong,

Hong Kong..



EIA Ref	EM&A Ref	Environmental Protection Measures / Mitigation Measures	Who to implement the measure	Location / Timing	Construction Phase Implementation Status
S3.2, S5.2.19,	EM&A Manual S2.2, S4.2, AEIAR	be fully covered by impermeable sheeting to reduce dust emission.		worksites	Implemented
AEIAR-174/2013 S4.9.2.2	174/2013 EM&A Manual S2.3.1.2	Use of regular watering to reduce dust emissions from exposed site surfaces and unpaved roads, particularly during dry weather. Use of frequent watering for particularly dusty construction areas and areas close to ASRs.	Contractor	All relevant worksites	Implemented
		Misting for the dusty material should be carried out before being loaded into the vehicle. Any vehicle with an open load carrying area should have properly fitted side and tail boards.	Contractor	All relevant worksites	Implemented
		Material having the potential to create dust should not be loaded from a level higher than the side and tail boards and should be dampened and covered by a clean tarpaulin.	Contractor	All relevant worksites	Implemented
		Tarpaulin covering of all dusty vehicle loads transported to, from and between site locations; The tarpaulin should be properly secured and should extent at least 300 mm over the edges of the sides and tailboards. The material should also be dampened if necessary before transportation.	Contractor	All relevant worksites	Implemented
		The vehicles should be restricted to maximum speed of 10 km per hour. Confined haulage and delivery vehicle to designated roadways insider the site. Onsite unpaved roads should be compacted and kept free of lose materials.	Contractor	All relevant worksites	Implemented
		Vehicle washing facilities should be provided at every vehicle exit point. Every vehicle should be washed to remove any dusty materials from its body and wheels before leaving the construction sites.	Contractor	All relevant worksites	Implemented
		The area where vehicle washing takes place and the section of the road between the washing facilities and the exit point should be paved with concrete, bituminous materials or hardcores.			
		Every main haul road should be scaled with concrete and kept clear of dusty materials or sprayed with water so as to maintain the entire road surface wet.	Contractor	All relevant worksites	Partially Implemented
		Every stock of more than 20 bags of cement or dry pulverised fuel ash (PFA) should be covered entirely by impervious sheeting or placed in an area sheltered on the top and the 3 sides.	Contractor	All relevant worksites	Implemented

Room 723 & 725, 7/F, Block B,

Hong Kong..

Profit Industrial Building, Tel : (852)-24508238 1-15 Kwai Fung Crescent, Kwai Fong, Fax : (852)-24508032 Email : mcl@fugro.com



EIA Ref	EM&A Ref	Environmental Protection Measures / Mitigation Measures	Who to implement the measure	Location / Timing	Construction Phase Implementation Status
		Cement or dry PFA delivered in bulk should be stored in a closed silo fitted with an audible high level alarm which is interlocked with the material filling line and no overfilling is allowed.	Contractor	All relevant worksites	Implemented
		Loading, unloading, transfer, handling or storage of bulk cement or dry PFA should be carried out in a totally enclosed system or facility, and any vent or exhaust should be fitted with an effective fabric filter or equivalent air pollution control system.	Contractor	All relevant worksites	Partially Implemented
		Side enclosure and covering of any aggregate or dusty material storage piles to reduce emissions. Where this is not practicable owing to frequent usage, watering shall be applied to aggregate fines.	Contractor	All relevant worksites	Implemented
		Open stockpiles shall be avoided or covered. Prevent placing dusty material storage piles near ASRs.	Contractor	All relevant worksites	Implemented
		Routing of vehicles and position of construction plant should be at the maximum possible distance from ASRs.	Contractor	All relevant worksites	Implemented
		Dark smoke			
		Dark smoke emission shall be control in accordance with the Air Pollution Control (Smoke) Regulation and ETWB TCW 19/2005.	Contractor	All relevant worksites	Implemented
		Plant and equipment should be well maintained to prevent dark smoke emission.	Contractor	All relevant worksites	Implemented
Noise Measures					
Trunk Road T2					
AEIAR-174/2013 \$5.9.2.1	AEIAR-174/2013 EM&A Manual S3.4.1.1	The use of quieter plant, including Quality Powered Mechanical Equipment (QPME) is specified for the list of equipment: • Concrete lorry mixer • Dump Truck, 5.5 tonne < gross vehicle weight <= 38 tonne • Generator, Super Silenced, 70 dB(A) at 7m	Contractor	All relevant worksites	Implemented

Room 723 & 725, 7/F, Block B, Profit Industrial Building,

1-15 Kwai Fung Crescent, Kwai Fong,

Hong Kong..



EIA Ref	EM&A Ref	Environmental Protection Measures / Mitigation Measures	Who to implement the measure	Location / Timing	Construction Phase Implementation Status
		Poker, vibratory, Hand-held (electric) Water Pump, Submersible (Electric) Mobile Crane - KOBELCO CKS900 Excavator, wheeled/tracked - HYUNDAI R80CR-9			
		Use of temporary or fixed noise barriers with a surface density of at least 10kg/m² to screen noise from movable and stationary plant.	Contractor	All relevant worksites	Implemented
		Use of enclosures with covers at top and three sides and a surface density of at least 10kg/m ² to screen noise from generally static noisy plant such as air compressors.	Contractor	All relevant worksites	Implemented
		Use of acoustic fabric for the silent piling system, drill rigs, rock drills etc.	Contractor	All relevant worksites	Implemented
		Good Site Practices			
AEIAR-130/2009 S3.3, S5.3.10, AEIAR-174/2013	AEIAR 130/2009 EM&A Manual	Only well-maintained plant should be operated on-site and plant shall be serviced regularly during the construction/ decommissioning program.	Contractor	All relevant worksites	Implemented
S5.9.2.1	S2.3, S4.3.2, AEIAR-174/2013 EM&A Manual S3.4.1.1	Silencers or mufflers on construction equipment should be utilized and shall be properly maintained during the construction/ decommissioning program.	Contractor	All relevant worksites	Implemented
	33.4.1.1	Mobile plant, if any, should be sited as far away from NSRs as possible.	Contractor	All relevant worksites	Implemented
		Machines and plant (such as trucks) that may be in intermittent use shall be shut down between works periods or should be throttled down to a minimum.	Contractor	All relevant worksites	Implemented
		Plant known to emit noise strongly in one direction shall, wherever possible, be orientated so that the noise is directed away from the nearby NSRs.	Contractor	All relevant worksites	Implemented
		Material stockpiles and other structures should be effectively utilized, wherever practicable, in screening noise from on-site construction/ decommissioning activities.	Contractor	All relevant worksites	Implemented

Room 723 & 725, 7/F, Block B,

Profit Industrial Building, Tel : (852)-24508238 1-15 Kwai Fung Crescent, Kwai Fong, Fax : (852)-24508032

Hong Kong..

Email : mcl@fugro.com



EIA Ref	EM&A Ref	Environmental Protection Measures / Mitigation Measures	Who to implement the measure	Location / Timing	Construction Phase Implementation Status
		Use of site hoarding as a noise barrier to screen noise at low level NSRs.	Contractor	All relevant worksites	Implemented
		For the use of hand held percussive breakers (with mass of above 10kg) and portable air compressors (supply air at 500 kPa or above), the noise level of such PME shall comply with a stringent noise emission standard and a noise emission label shall be obtained from the DEP before use at any time in construction site.	Contractor	All relevant worksites	Implemented
		Quiet powered mechanical equipment (PME) shall be used for the construction of the Project.	Contractor	All relevant worksites	Implemented
		Full enclosures shall be used to screen noise from relatively static PMEs (including air compressor, bar bender, concrete pump, generator and water pump) from sensitive receiver(s).	Contractor	All relevant worksites	Implemented
		Movable cantilevered noise barriers shall be used to screen noise from mobile PMEs (including asphalt paver, breaker, excavator and hand-held breaker) from sensitive receiver(s). These movable cantilevered noise barriers shall be located close to the mobile PMEs and shall be moved/adjusted iteratively in step with each movement of the corresponding mobile PMEs in order to maximize their noise reduction effects.	Contractor	All relevant worksites	Implemented
		Only approved or exempted Non-road Mobile Machineries (NRMMs) including regulated machines and non-road vechicles with proper labels are allowed to be used in specified activities on-site.	Contractor	All relevant worksites	Implemented
Water Quality Mea	asures				
Trunk Road T2					
		Accidental Spillage			
AEIAR-174/2013 S6.4.8.5	AEIAR-174/2013 EM&A Manual S4.2.1.1	All bentonite slurry should be stored in a container that resistant to corrosion, maintained in good conditions and securely closed; The container should be labelled in English and Chinese and note that the container is for storage of bentonite slurry only.	Contractor	All relevant worksites	Implemented

Room 723 & 725, 7/F, Block B,

Profit Industrial Building, Tel : (852)-24508238 1-15 Kwai Fung Crescent, Kwai Fong, Fax : (852)-24508032

Hong Kong..

Email : mcl@fugro.com



EIA Ref	EM&A Ref	Environmental Protection Measures / Mitigation Measures	Who to implement the measure	Location / Timing	Construction Phase Implementation Status
		The storage container should be placed on an area of impermeable flooring and bunded with capacity to accommodate 110% of the volume of the container size or 20% by volume stored in the area and enclosed with at least 3 sides.	Contractor	All relevant worksites	Implemented
		The storage container should be sufficiently covered to prevent rainfall entering the container or bunded area (water collected within the bund must be tested and disposed of as chemical waste, if necessary). An emergency clean up kit shall be readily available where bentonite fluid will be stored or used.	Contractor	All relevant worksites	Implemented
		The handling and disposal of bentonite slurries should be undertaken in accordance within ProPECC PN 1/94. Surplus bentonite slurries used in construction works shall be reconditioned and reused wherever practicable. Residual bentonite slurry shall be disposed of from the site as soon as possible as stipulated in Clause 8.56 of the General Specification for Civil Engineering Works. The Contractor should explore alternative disposal outlets for the residual bentonite slurry (dewatered bentonite slurry to be disposed to a public filling area and liquid bentonite slurry, if mixed with inert fill material, to be disposed to a public filling area) and disposal at landfill should be the last resort.	Contractor	All relevant worksites	Implemented
AEIAR-174/2013 \$6.4.8.8	AEIAR-174/2013 EM&A Manual S4.2.1.1	In order to protect against impacts to the surrounding marine waters of the KTTS and Victoria Harbour in the event of an accidental spillage of fuel or oil, the Contractor will be required to prepare a spill response plan to the satisfaction of AFCD, EPD, FSD, Police, TD and WSD to define procedures for the control, containment and clean-up of any spillage that could occur on the construction site.	Contractor	All relevant worksites	Implemented
		Dredging, Reclamation and Filling			
	_	No dredging, reclamation or filling in the marine environment shall be carried out.	Contractor	All relevant worksites	Implemented
Decommissioning	of the Radar Station	n of the former Kai Tak Airport			
		Building Demolition			

Room 723 & 725, 7/F, Block B, Profit Industrial Building,

1-15 Kwai Fung Crescent, Kwai Fong,

Hong Kong..



EIA Ref	EM&A Ref	Environmental Protection Measures / Mitigation Measures	Who to implement the measure	Location / Timing	Construction Phase Implementation Status
AEIAR-130/2009 S5.4	AEIAR 130/2009 EM&A Manual S4.4	The site practices outlined in ProPECC PN 1/94 "Construction Site Drainage" should be followed as far as practicable in order to minimise surface runoff and the chance of erosion.	Contractor	All relevant worksites	Not Applicable
	34.4	There is a need to apply to EPD for a discharge licence under the WPCO for discharging effluent from the construction site. The discharge quality is required to meet the requirements specified in the discharge licence. All the runoff, wastewater or extracted groundwater generated from the works areas should be treated so that it satisfies all the standards listed in the TM-DSS. It is anticipated that the wastewater generated from the works areas would be of small quantity. Monitoring of the treated effluent quality from the works areas should be carried out in accordance with the WPCO license which is under the ambit of regional office (RO) of EPD.	Contractor	All relevant worksites	Not Applicable
		General Construction Works			
		Construction Runoff			
AEIAR- 130/2009 S3.4, S5.4/ AEIAR- 174/2013 S6.4.8.1	AEIAR 130/2009 EM&A Manual S2.4, S4.4/ AEIAR- 174/2013 EM&A Manual S4.2.1.1	Exposed soil areas should be minimised to reduce the potential for increased siltation, contamination of runoff, and erosion. Construction runoff related impacts associated with the above ground construction activities can be readily controlled through the use of appropriate mitigation measures which include the use of sediment traps and adequate maintenance of drainage systems to prevent flooding and overflow.	Contractor	All relevant worksites	Implemented
		Construction site should be provided with adequately designed perimeter channel and pretreatment facilities and proper maintenance. The boundaries of critical areas of earthworks should be marked and surrounded by dykes or embankments for flood protection. Temporary ditches should be provided to facilitate runoff discharge into the appropriate watercourses, via a silt retention pond. Permanent drainage channels should incorporate sediment basins or traps and baffles to enhance deposition rates. The design of efficient silt removal facilities should be based on the guidelines in Appendix A1 of ProPECC PN 1/94.	Contractor	All relevant worksites	Implemented
		Ideally, construction works should be programmed to minimise surface excavation works during the rainy season (April to September). All exposed earth areas should be completed as soon as possible after earthworks have been completed, or alternatively, within 14 days of the cessation of earthworks where practicable. If excavation of soil cannot be avoided during the	Contractor	All relevant worksites	Implemented

Room 723 & 725, 7/F, Block B,

Profit Industrial Building, Tel : (852)-24508238 1-15 Kwai Fung Crescent, Kwai Fong, Fax : (852)-24508032

Hong Kong..

Email : mcl@fugro.com



EIA Ref	EM&A Ref	Environmental Protection Measures / Mitigation Measures	Who to implement the measure	Location / Timing	Construction Phase Implementation Status
		rainy season, or at any time of year when rainstorms are likely, exposed slope surfaces should be covered by tarpaulin or other means.			
		Sediment tanks of sufficient capacity, constructed from pre-formed individual cells of approximately 6 to 8 m3 capacity, are recommended as a general mitigation measure which can be used for settling surface runoff prior to disposal. The system capacity is flexible and able to handle multiple inputs from a variety of sources and particularly suited to applications where the influent is pumped.	Contractor	All relevant worksites	Implemented
		Open stockpiles of construction materials (for examples, aggregates, sand and fill material) of more than 50 m³ should be covered with tarpaulin or similar fabric during rainstorms. Measures should be taken to prevent the washing away of construction materials, soil, silt or debris into any drainage system.	Contractor	All relevant worksites	Partially Implemented
		Manholes (including newly constructed ones) should always be adequately covered and temporarily sealed so as to prevent silt, construction materials or debris being washed into the drainage system and storm runoff being directed into foul sewers.	Contractor	All relevant worksites	Implemented
		Precautions to be taken at any time of year when rainstorms are likely, actions to be taken when a rainstorm is imminent or forecast, and actions to be taken during or after rainstorms are summarised in Appendix A2 of ProPECC PN 1/94. Particular attention should be paid to the control of silty surface runoff during storm events.	Contractor	All relevant worksites	Implemented
		Oil interceptors should be provided in the drainage system and regularly cleaned to prevent the release of oils and grease into the storm water drainage system after accidental spillages. The interceptor should have a bypass to prevent flushing during periods of heavy rain.	Contractor	All relevant worksites	Implemented
		An adequately designed and located wheel washing bay should be provided at every site exit, and wash-water should have sand and silt settled out and removed at least on a weekly basis to ensure the continued efficiency of the process. The section of access road leading to, and exiting from, the wheel-wash bay to the public road should be paved with sufficient backfall toward the wheel-wash bay to prevent vehicle tracking of soil and silty water to public roads and drains.	Contractor	All relevant worksites	Implemented

Room 723 & 725, 7/F, Block B, Profit Industrial Building,

1-15 Kwai Fung Crescent, Kwai Fong,

Hong Kong..



EIA Ref	EM&A Ref	Environmental Protection Measures / Mitigation Measures	Who to implement the measure	Location / Timing	Construction Phase Implementation Status
		<u>Drainage</u>			
		It is recommended that on-site drainage system should be installed prior to the commencement of other construction activities. Sediment traps should be installed in order to minimise the sediment loading of the effluent prior to discharge into foul sewers. There should be no direct discharge of effluent from the site into the sea.	Contractor	All relevant worksites	Implemented
		All temporary and permanent drainage pipes and culverts provided to facilitate runoff discharge should be adequately designed for the controlled release of storm flows. All sediment control measures should be regularly inspected and maintained to ensure proper and efficient operation at all times and particularly following rain storms. The temporarily diverted drainage should be reinstated to its original condition when the construction work has finished or the temporary diversion is no longer required.	Contractor	All relevant worksites	Implemented
		Stormwater Discharges			
		Minimum distances of 100 m should be maintained between the existing or planned stormwater discharges and the existing or planned seawater intakes.	Contractor	All relevant worksites	Implemented
		Sewage Effluent			
		Construction work force sewage discharges on site are expected to be connected to the existing trunk sewer or sewage treatment facilities. The construction sewage may need to be handled by portable chemical toilets prior to the commission of the on-site sewer system. Appropriate numbers of portable toilets should be provided by a licensed contractor to serve the large number of construction workers over the construction site. The Contractor should also be responsible for waste disposal and maintenance practices.	Contractor	All relevant worksites	Implemented
		Debris and Litter			
		In order to maintain water quality in acceptable conditions with regard to aesthetic quality, contractors should be required, under conditions of contract, to ensure that site management is optimised and that disposal of any solid materials, litter or wastes to marine waters does not occur. Debris and refuse generated on-site should be collected, handled and disposed of	Contractor	All relevant worksites	Implemented

Room 723 & 725, 7/F, Block B,

Hong Kong..

Profit Industrial Building, Tel : (852)-24508238 1-15 Kwai Fung Crescent, Kwai Fong, Fax : (852)-24508032 Email : mcl@fugro.com



EIA Ref	EM&A Ref	Environmental Protection Measures / Mitigation Measures	Who to implement the measure	Location / Timing	Construction Phase Implementation Status
		properly to avoid entering into the adjacent harbour waters. Stockpiles of cement and other construction materials should be kept covered when not being used.			
		Accidental Spillage			
		Oils and fuels should only be used and stored in designated areas which have pollution prevention facilities. To prevent spillage of fuels and solvents to the nearby harbour waters, all fuel tanks and storage areas should be provided with locks and be sited on sealed areas, within bunds of a capacity equal to 110% of the storage capacity of the largest tank, to prevent spilled fuel oils from reaching the coastal waters of the Victoria Harbour WCZ. The bund should be drained of rainwater after a rain event.	Contractor	All relevant worksites	Implemented
		Waste Management Measures			
		Waste Management Plan			
AEIAR-174/2013 S11.4.8.1	AEIAR-174/2013 EM&A Manual S9.2.1.2	Contractor should be requested to submit an outline Waste Management Plan (WMP) prior to the commencement of construction work, in accordance with the ETWB TC(W) No.19/2005 so as to provide an overall framework of waste management and reduction.	Contractor	All relevant worksites	Implemented
		Good Site Practices			
AEIAR-130/2009 S3.5, S5.5	AEIAR 130/2009 EM&A Manual S2.5, S4.5	Nomination of an approved person, such as a site manager, to be responsible for good site practices, arrangements for collection and effective disposal to an appropriate facility, of all wastes generated at the site.	Contractor	All relevant worksites	Implemented
		Training of site personnel in proper waste management and chemical waste handling procedures.	Contractor	All relevant worksites	Implemented
		Provision of sufficient waste disposal points and regular collection for disposal.	Contractor	All relevant worksites	Partially Implemented
		Appropriate measures to minimize windblown litter and dust during transportation of waste by	Contractor	All relevant	Implemented

Room 723 & 725, 7/F, Block B, Profit Industrial Building,

1-15 Kwai Fung Crescent, Kwai Fong,

Hong Kong..



EIA Ref	EM&A Ref	Environmental Protection Measures / Mitigation Measures	Who to implement the measure	Location / Timing	Construction Phase Implementation Status
		either covering trucks or by transporting wastes in enclosed containers.		worksites	
		A recording system for the amount of wastes generated, recycled and disposed of (including the disposal sites).	Contractor	All relevant worksites	Implemented
		Waste Reduction Measures			
		Sort C&D waste from demolition of the remaining structures to recover recyclable portions such as metals.	Contractor	All relevant worksites	Implemented
		Segregation and storage of different types of waste in different containers, skips or stockpiles to enhance reuse or recycling of materials and their proper disposal.	Contractor	All relevant worksites	Implemented
		Encourage collection of aluminum cans, PET bottles and paper by providing separate labelled bins to enable these wastes to be segregated from other general refuse generated by the work force.	Contractor	All relevant worksites	Implemented
		Any unused chemicals or those with remaining functional capacity should be recycled.	Contractor	All relevant worksites	Implemented
		Proper storage and site practices to minimize the potential for damage or contamination of construction materials.	Contractor	All relevant worksites	Partially
					Implemented
		Construction and Demolition Materials			
		Where it is unavoidable to have transient stockpiles of C&D material within the work site pending collection for disposal, the transient stockpiles shall be located away from waterfront or storm drains as far as possible.	Contractor	All relevant worksites	Implemented
		Open stockpiles of construction materials or construction wastes on-site should be covered with tarpaulin or similar fabric.	Contractor	All relevant worksites	Implemented
		Skip hoist for material transport should be totally enclosed by impervious sheeting.	Contractor	All relevant	Implemented

Room 723 & 725, 7/F, Block B, Profit Industrial Building,

1-15 Kwai Fung Crescent, Kwai Fong, Fax

Hong Kong..



EIA Ref	EM&A Ref	Environmental Protection Measures / Mitigation Measures	Who to implement the measure	Location / Timing	Construction Phase Implementation Status
				worksites	
		Every vehicle should be washed to remove any dusty materials from its body and wheels before leaving a construction site.	Contractor	All relevant worksites	Implemented
		The area where vehicle washing takes place and the section of the road between the washing facilities and the exit point should be paved with concrete, bituminous materials or hardcores.	Contractor	All relevant worksites	Implemented
		The load of dusty materials carried by vehicle leaving a construction site should be covered entirely by clean impervious sheeting to ensure dust materials do not leak from the vehicle.	Contractor	All relevant worksites	Implemented
		All dusty materials should be sprayed with water prior to any loading, unloading or transfer operation so as to maintain the dusty materials wet.	Contractor	All relevant worksites	Implemented
		The height from which excavated materials are dropped should be controlled to a minimum practical height to limit fugitive dust generation from unloading.	Contractor	All relevant worksites	Implemented
		When delivering inert C&D material to public fill reception facilities, the material should consist entirely of inert construction waste and of size less than 250mm or other sizes as agreed with the Secretary of the Public Fill Committee. In order to monitor the disposal of the surplus C&D material at the designed public fill reception facility and to control fly tipping, a trip-ticket system as stipulated in the ETWB TCW No. 31/2004 "Trip Ticket System for Disposal of Construction and Demolition Materials" should be included as one of the contractual requirements and implemented by an Environmental Team undertaking the Environmental Monitoring and Audit work. An Independent Environmental Checker should be responsible for auditing the results of the system.	Contractor	All relevant worksites	Implemented
		Chemical Waste			
		After use, chemical wastes (for example, cleaning fluids, solvents, lubrication oil and fuel) should be handled according to the Code of Practice on the Packaging, Labelling and Storage of Chemical Wastes. Spent chemicals should be collected by a licensed collector for disposal at the CWTF or other licensed facility, in accordance with the Waste Disposal (Chemical Waste) (General) Regulation.	Contractor	All relevant worksites	Partially Implemented

Room 723 & 725, 7/F, Block B,

Profit Industrial Building, Tel : (852)-24508238 1-15 Kwai Fung Crescent, Kwai Fong, Fax : (852)-24508032

Email : mcl@fugro.com Hong Kong..

MateriaLab

EIA Ref	EM&A Ref	Environmental Protection Measures / Mitigation Measures	Who to implement the measure	Location / Timing	Construction Phase Implementation Status
		General Refuse			
		General refuse should be stored in enclosed bins or compaction units separate from C&D material. A licensed waste collector should be employed by the contractor to remove general refuse from the site, separately from C&D material. Effective collection and storage methods (including enclosed and covered area) of site wastes would be required to prevent waste materials from being blown around by wind, wastewater discharge by flushing or leaching into the marine environment, or creating odour nuisance or pest and vermin problem.	Contractor	All relevant worksites	Implemented
Land Contamination	on Measures				
		For any excavation works conducted at Radar Station			
		As the risk due to dermal contact with groundwater by site workers is uncertain, it is recommended that personnel protective equipment (PPE) be used by site workers as a mitigation measure.	Contractor	All relevant worksites	Not Applicable
Landscape and Vis	sual Impact				
		New Distributor Roads Serving the Planned KTD			
		Construction Phase			
		All existing trees should be carefully protected during construction.	Contractor	All relevant worksites	Not Applicable
		Trees unavoidably affected by the works should be transplanted where practical. Detailed transplanting proposal will be submitted to relevant government departments for approval in accordance with ETWBC 2/2004 and 3/2006. Final locations of transplanted trees should be agreed prior to commencement of the work.	Contractor	All relevant worksites	Not Applicable
		Control of night-time lighting.	Contractor	All relevant worksites	Not Applicable

Room 723 & 725, 7/F, Block B,

Profit Industrial Building, Tel : (852)-24508238 1-15 Kwai Fung Crescent, Kwai Fong, Fax : (852)-24508032

Hong Kong..

Email : mcl@fugro.com



EIA Ref	EM&A Ref	Environmental Protection Measures / Mitigation Measures		Location / Timing	Construction Phase Implementation Status
		Erection of decorative screen hoarding.	Contractor	All relevant worksites	Partially Implemented
		Trunk Road T2			
		Construction Phase			
AEIAR-174/2013 S9.9.1.1	AEIAR-174/2013 EM&A Manual S7.2.1.2	All works shall be carefully designed to minimize impacts on existing landscape resources and visually sensitive receivers. Existing trees within works area shall be retained and protected.	Contractor	All relevant worksites	Not Applicable
57.2.1	57.2.1.2	Existing trees of good quality and condition that are unavoidably affected by the works should be transplanted.	Contractor	All relevant worksites	Not Applicable
		Large temporary stockpiles of excavated material shall be covered with unobtrusive sheeting to prevent dust and dirt spreading to adjacent landscape areas and vegetation, and to create a neat and tidy visual appearance.	Contractor	All relevant worksites	Partially Implemented
		Construction plant and building material shall be orderly and carefully stored in order to create a neat and tidy visual appearance.	Contractor	All relevant worksites	Implemented
		Erection of decorative screen hoarding should be designed to be compatible with the existing urban context.	Contractor	All relevant worksites	Partially Implemented
		All lighting in construction site shall be carefully controlled to minimize light pollution and night-time glare to nearby residences and GIC user. The contractor shall consider other security measures, which shall minimize the visual impacts.	Contractor	All relevant worksites	Not Applicable
General Condition					
		The Permit Holder shall display conspicuously a copy of this Permit on the Project site(s) at all vehicular site entrances/exits or at a convenient location for public's information at all times. The Permit Holder shall ensure that the most updated information about the Permit, including any amended Permit, is displayed at such locations. If the Permit Holder surrenders a part or the whole of the Permit, the notice he sends to the Director shall also be displayed at the same	Contractor	All relevant worksites	Implemented

Room 723 & 725, 7/F, Block B, Profit Industrial Building,

Tel: (852)-24508238 1-15 Kwai Fung Crescent, Kwai Fong, Fax : (852)-24508032 Hong Kong..

Email : mcl@fugro.com



EIA Ref	EM&A Ref	Environmental Protection Measures / Mitigation Measures t		Location / Timing	Construction Phase Implementation Status
		locations as the original Permit. The suspended, varied or cancelled Permit shall be removed from display at the Project site(s).			

Implementation status: Implemented / Partially Implemented / Not Implemented / Not Applicable

Room 723 & 725, 7/F, Block B,

Profit Industrial Building, 1-15 Kwai Fung Crescent, Kwai Fong, : (852)-24508238 : (852)-24508032 Fax Hong Kong.. Email : mcl@fugro.com



Appendix K

Weather and Meteorological Conditions during Reporting Month

Room 723 & 725, 7/F, Block B,

Profit Industrial Building, 1-15 Kwai Fung Crescent, Kwai Fong, Hong Kong.. : (852)-24508238 : (852)-24508032 : mcl@fugro.com Fax



_	Mean	Air Temperature			Mean Relative	Total
Date	Pressure (hPa)	Maximum (deg. C)	Mean (deg. C)	Minimum (deg. C)	Humidity (%)	Rainfall (mm)
	•	-	September 2017	7	-	-
01	1005.6	31.7	27.9	26.1	83	6.5
02	1004.5	30.4	27.9	26.4	83	1.0
03	1005.4	29.9	27.3	25.6	88	23.8
04	1006.7	27.6	26.4	25.3	89	32.8
05	1008.5	30.7	28.3	25.9	87	6.4
06	1007.5	32.3	29.1	27.3	82	Trace
07	1008.2	30.7	28.5	27.5	84	1.8
08	1009.3	30.9	28.4	26.9	83	1.1
09	1009.0	32.0	28.1	26.0	86	25.8
10	1010.1	32.2	29.1	26.7	81	Trace
11	1009.7	32.4	29.8	27.6	75	0.0
12	1009.3	32.8	29.9	27.9	77	0.6
13	1009.5	34.0	30.0	28.3	73	0.0
14	1008.5	31.5	29.0	27.6	64	0.0
15	1009.5	33.2	29.4	27.8	77	Trace
16	1009.9	32.6	29.9	27.7	73	0.0
17	1009.4	32.6	30.1	28.5	72	0.0
18	1009.8	32.9	29.7	27.8	75	0.0
19	1010.2	32.2	29.1	27.6	75	0.0
20	1009.3	32.0	29.3	27.6	78	0.2
21	1008.6	32.0	29.4	27.9	79	Trace
22	1009.9	32.0	29.1	26.1	83	17.9
23	1010.8	31.4	29.0	26.7	85	33.4
24	1008.8	30.5	28.8	27.1	84	5.6
25	1010.1	31.9	29.4	27.7	81	0.5
26	1011.0	32.9	29.7	27.8	78	0.0
27	1009.6	33.0	29.9	27.7	78	0.0
28	1009.2	34.1	30.3	28.2	72	0.0
29	1012.2	33.1	30.2	28.8	78	Trace
30	1013.7	30.3	28.3	25.9	86	35.0

Source: Hong Kong Observatory – Hong Kong Observatory

Room 723 & 725, 7/F, Block B, Profit Industrial Building,

1-15 Kwai Fung Crescent, Kwai Fong, Fax

: (852)-24508238 : (852)-24508032 Hong Kong.. Email : mcl@fugro.com



Appendix L

Cumulative statistics on Environmental Complaints, Notifications of Summons and **Successful Prosecution**

Room 723 & 725, 7/F, Block B, Profit Industrial Building,

: (852)-24508238 : (852)-24508032 Tel 1-15 Kwai Fung Crescent, Kwai Fong, Fax Hong Kong.. : mcl@fugro.com



Environmental Complaints Log

Complaint Log No.	Date of Notification	Received From and Received By	Nature of Complaint	Date of Investigation	Outcome	Date of Reply
1	7 December 2016	Andy Choy	Air	13 February 2017	Project- related	13 February 2017
2	9 February 2017	Andy Choy	Air	22 February 2017	Not Project- related	7 March 2017
3	2 May 2017	Andy Choy	Noise	4 May 2017	Not Valid	22 May 2017
4	16 July 2017	HMJV	Water Quality	4 August 2017	Not Project- related	4 August 2017

Cumulative Statistics on Complaints

Environmental Parameters	Cumulative No. Brought Forward	No. of Complaints This Month	Cumulative Project- to-Date
Air	2	0	2
Noise	1	0	1
Water	1	0	1
Waste	0	0	0
Total	0	0	0

Cumulative Statistics on Notification of Summons and Successful Prosecutions

Environmental Parameters	Cumulative No. Brought Forward	No. of Notification of Summons and Prosecutions This Month	Cumulative Project- to-Date
Air	0	0	0
Noise	0	0	0
Water	0	0	0
Waste	0	0	0
Total	0	0	0

Room 723 & 725, 7/F, Block B,

Profit Industrial Building, 1-15 Kwai Fung Crescent, Kwai Fong, : (852)-24508238 : (852)-24508032 Fax Hong Kong.. Email : mcl@fugro.com

MateriaLab

Appendix M

Summary of Site Audit in the Reporting Month

Room 723 & 725, 7/F, Block B,

Profit Industrial Building, 1-15 Kwai Fung Crescent, Kwai Fong, Hong Kong.. : (852)-24508238 : (852)-24508032 : mcl@fugro.com Fax Email



Summary of Site Audit in the Reporting Month

Parameters	te Audit in the Repo	Observations and Recommendations	Follow-up		
	20 September 2017	Open stockpiling of C&D materials shall be covered properly. Impermeable sheeting shall be provided. (Zone 1)	The item was rectified by the Contractor and inspected on 28 September 2017.		
Air Quality	28 September 2017	Dust was found during the transportation of truck. (Portion I)	The item was rectified by the Contractor and inspected on 4 October 2017.		
	28 September 2017	Contractor was reminded to handle the cement/PFA in an enclosed area with ventilation system and filter provided. (Zone 2)	The item was rectified by the Contractor and inspected on 4 October 2017.		
Noise	NA				
Water Quality	NA				
Chemical and Waste Management	28 September 2017	Chemical containers should be properly stored in drip tray. (Zone 1)	The item was rectified by the Contractor and inspected on 4 October 2017.		
Land Contamination	NA				
Landscape and Visual Impact	20 September 2017	Open stockpiles of construction materials shall be fully covered with impermeable sheeting. (Zone 4)	The item was rectified by the Contractor and inspected on 28 September 2017.		
General Condition	NA				

Room 723 & 725, 7/F, Block B,

Profit Industrial Building, 1-15 Kwai Fung Crescent, Kwai Fong, : (852)-24508238 : (852)-24508032 Fax Hong Kong.. Email : mcl@fugro.com



Appendix N

Outstanding Issues and Deficiencies

Room 723 & 725, 7/F, Block B, Profit Industrial Building, 1-15 Kwai Fung Crescent, Kwai Fong,

: (852)-24508238 : (852)-24508032 : mcl@fugro.com Tel Fax Hong Kong.. Email



Summary of Outstanding Issues and Deficiencies in the Reporting Month

Parameters	Outstanding Issues	Deficiencies
Air Quality	NA	
Noise	NA	
Water Quality	NA	
Chemical and Waste Management	NA	Any items of deficiencies can be referred to Appendix M .
Land Contamination	NA	
Landscape and Visual Impact	NA	
General Condition	NA	
Others	NA	